#### **BIG BANG? A CRITICAL REVIEW**

# Ashwini Kumar Lal

### Ministry of Statistics & Programe Implementation New Delhi,India

### E-mail : akl1951@yahoo.co.in

#### ABSTRACT

Inflationary Big Bang model is the generally accepted theory for the origin of universe. Nonetheless, findings of the observational astronomy as also the revelations in the field of fundamental physics over the past two decades question validity of the 'Big Bang' model as a viable theory for origin of the universe. This paper examines a few of the various factors which undermine the theory of the big Bang, including the organization of galactic superstructures, the Cosmic Microwave Background, distant galaxies, gravitational waves, redshifts, and the age of local galaxies.

**Key Words :** Big Bang, Redshifts, Cosmic Microwave Background Radiation, Concordance Model, WMAP, Superclusters, Sloan Digital Sky Survey, Gravitational - wave Background

#### 1. Introduction

Majority of the astronomers favour inflationary Big Bang model as a viable model for origin and nature of the universe. The origin of Big Bang, as explained through extrapolation of Einstein's theory of general relativity, is a mathematically obscure state - a 'singularity' of zero volume that contained infinite density and infinitely large energy. It refers to the grand event at which not only matter but space-time itself was born. Why this singularity existed, how it originated, and why it exploded, remain unexplained so far; and this state of affair has led many scientists to question and challenge validity of the Big Bang theory (Arp et al. 2004; Eastman 2010; Lerner 1991: Ratcliffe 2010; Van Flandern 2002).

There is considerable evidence which has been interpreted as supporting a Big Bang origin of the universe., i.e. expansion and acceleration (Perlmutter et al. 1998; Schmidt et al. 1998). Expansion redshifts associated with the Big Bang however, remain an enigma. Many cosmologists (Narlikar 1993; Parker 1993; Harrison 1993; Longair 1995) have serious reservations about the galactic velocities catalogued by astronomers using Hubble's velocity-distance law, v =Hr, being referred to as really recessional velocities. They reject the Doppler redshift interpretation in favour of cosmological redshift interpretation. According to Narlikar, "expansion redshift does not arise from the Doppler effect.......,", nor can the redshift 'z' be related to the velocity by the special relativistic relation,  $1 + z_d = [(1+v/c)/(1-v/c)]^{1/2}$  Redshift is simply a measure of the scale factor of the universe. It does not have anything to do with velocities in cosmology (Longair 1995). Moreover, there is little evidence to support the belief that red shifts are accurate measures of distance or time (Arp et al. 2004; Ratcliffe 2010) and they are so variable and governed by so many factors that estimates of age, time, and distance can vary by up to 3 billion years following repeated measurements, over the just a few years, of the same star (Joseph 2010a).

There are also many opinions about the meaning of the isotropic cosmic microwave background radiation (CMB), believed to be relic of the Big Bang permeating the Universe. The CMB was first detected by Penzias and Wilson in a chance discovery in 1965, and subsequently confirmed by NASA's Cosmic Background Explorer (COBE) in 1991 and the Wilkinson Microwave Anisotropy Probe (WMAP) in 2003 (Benett et al. 2003). Many scientists believed that the CMB weigh heavily in favor of the Big Bang model of the origin of the universe (Figs. 1 & 2). This discovery, and the interpretations of its meaning, in fact, convinced many who supported an infinite or "steady state" universe, that the Big Bang model was the correct one. Not all are convinced, however, and many have expressed their doubts (Arp et al. 1990; Lal 2008; Lerner 1991; Ratcliffe 2010; Van Flandern 2002).

The observed abundances of hydrogen, helium, and other lighter elements such as deuterium, and lithium believed to have been generated during the process of nucleosynthesis in the immediate aftermath of the Big Bang also apparently lends credence to the Big Bang model (Fig. 3). On the other hand, it has been pointed out that the heat generated by a Big Bang would have been so intense that all these elements would have been turned into iron, and would have resulted in a universe made of heavy metal (Joseph 2010a). Instead, it has been argued that the simplest of gases and atoms, beginning with hydrogen, can be explained by the activity of "black holes" from those smaller than a Plank length (~ $1.6x10^{-35}$ m) in size, to supermassive black holes within the heart of quasars (Joseph 2010a,b).

Anisotropies of the Cosmic Microwave Background (CMB), the WMAP satellite have helped determine the baryonic density of the Universe ( $\Omega_b h^2$ ) with very good precision. Using this value, the primordial abundances of the light elements could be calculated in the framework of the Standard Big Bang Nucleosynthetic (SBBN) model. While the deduced values of primordial abundances for D and <sup>4</sup>He have been found to be in good agreement with spectroscopic observations, there has been discrepancy factor of ~3 observed in case of <sup>7</sup>Li (i.e. primordial

abundance of <sup>7</sup>Li inferred from observations is significantly below the expected values). This cosmological discrepancy seriously challenges validity of the Big Bang Nucleosynthesis.

Van Flandern (2002), former Chief Astronomer for the United States Naval Observatory, has detailed 30 major problems with the Big Bang theory, including its reliance on *ad hoc* theorizing to paper over glaring inconsistencies, its reliance on constantly adjustable parameters to prevent its falsification, and the fact that there are quasars, large scale structures, and globular clusters which are far older than the date given for the Big Bang.

Although the "Big Bang" is often presented as if it is proven fact, there is a wealth of data, including recent revelations of the several space probes and findings in fundamental physics, which tells a different story (Arp et al. 1990, 2004; Lal 2008; Eastman, 2010; Lerner 1991; Ratcliffe 2010; Van Flandern (2002).

# 2. Large - scale Structures in the Universe

In recent years, there have been a number of very serious challenges to the current theory of cosmic evolution and the belief that the universe began just 13.75 billion years ago. These include the observation of large chains of galaxies spread throughout the universe forming gargantuan stellar structures separated by vast voids. The system of galactic superclusters forms a network permeating throughout the space, on which about 90% of the galaxies are located.

The existence of these "Superclusters", "Great Walls" and "Great Attractors" could have only come to be organized and situated in their present locations and to have achieved their current size, in a universe which is at least 80 billion to 250 billion years in age. The largest superclusters. e.g., "Coma", extend up to 100 Mpc!

In 1986, Brent Tully of the University of Hawaii reported detecting superclusters of galaxies 300 million light years (mly) long and 100 mly thick - stretching out

about 300 mly across. At the speeds at which galaxies are supposed to be moving, it would require 80 billion years to create such a huge complex of galaxies (Tully 1986).

In 1989, a group lead by John Huchra and Margaret J. Geller at the Harvard-Smithsonian Center for Astrophysics discovered "The Great Wall"- a series of galaxies, lined up and creating a "wall" of galaxies 500 million light years (mly) long, 200 mly wide, and 15 mly thick. This superstructure would have required at least 100 billion years to form.

A team of the British, American, and Hungarian astronomers have reported even larger structures. As per their findings, the universe is crossed by at least 13 'Great Walls', apparent rivers of galaxies 100Mpc long in the surveyed domain of 7 billion light years. They found galaxies clustered into bands spaced about 600 mly apart. The pattern of these clusters stretches across about one-fourth of the diameter of the universe, or about seven billion light years. This huge shell and void pattern would have required nearly 150 billion years to form, based on their speed of movement, if produced by the standard Big Bang cosmology (Lerner 1990).

The "Sloan Great Wall" of galaxies, as detected by the Sloan Digital Survey (Fig. 4), has earned the distinction of being the largest observed structure in the Universe (Richard et al. 2005). It is 1.36 billion light years long and 80% longer than the Great Wall discovered by Geller and Huchra. It runs roughly from the head of Hydra to the feet of Virgo. It would have taken at least 250 billion years to form, if produced following a "Big Bang" creation event.

As summarized by Van Flandern (2002), "The average speed of galaxies (~300 km/s) through space is a well-measured quantity. At those speeds, galaxies would require roughly the age of the universe to assemble into the largest structures (superclusters and walls) we see in space, and to clear all the voids between galaxy walls. But this assumes that the initial directions of motion are

special, e.g., directed away from the centers of voids. To get around this problem, one must propose that galaxy speeds were initially much higher and have slowed due to some sort of "viscosity" of space. To form these structures by building up the needed motions through gravitational acceleration alone would take in excess of 100 billion years."

Then there is the problem of gravity. "Hubble length" Universe, which consists of those galaxies and stars which can be observed by current technology, appears, therefore, to be organized as titanic walls and clusters of galaxies separated by a collection of giant bubble-like voids. The Great Walls are far too large and massive to have been formed by the mutual gravitational attraction of its member galaxies alone.

Discovery of the Great Walls of galaxies and filamentary clumping of galactic mater has greatly upset the traditional notion that galactic matter should be uniformly distributed. If the universe began with a Big Bang 13.75 billion years ago, the awesome size of these large-scale structures is baffling because there is apparently not sufficient time available for such massive objects to form and to become organized.

Based on the cosmological principle, which is one of the cornerstones of the Big Bang model, cosmologists predicted the distribution of matter to be homogeneous throughout the universe, implying thereby that the distribution of the galaxies would be essentially uniform. There would be no large scale clusters of galaxies or great voids in space. Instead, contrary to the "Big Bang" universe, we exist in a very "lumpy" cosmos.

# 3. Age of Universe

Based on the findings of the WMAP, astronomers at NASA's Goddard Space Flight Center proclaimed the age of Universe as 13.7 billion years (Benett et al. 2003). They claim that the WMAP data along with the complementary observations from other CMB experiments like CBI (Cosmic Background Imager) and DASI (Degree Angular Scale Interferometer) confirm the inflationary Big Bang model of the Universe (Figs. 1 and 2).

However, these claims are based on interpretations of data which are guided by the belief that there is no alternative explanation. Hence, rather than the data shaping the theory, the theory of the "Big Bang" dictates how data are interpreted and even which data should be included vs ignored. For example, it has been claimed that temperature fluctuations in the CMB are as little as one-millionth of a degree, and these are caused by variations in the density of the infant Universe at an epoch 380,000 years after the Big Bang, after which the universe rapidly cooled. However, it has also been asked: "What happened to the heat?" If everything was contained in a super-hot expanding universe which originated as a singularity, then there could be no "cold sink" or thus no cooling due to conduction or convection and temperature disequilibrium (Joseph 2009).

Supposedly, the universe rapidly cooled when radiation first decoupled from matter, creating vast hot and cold spots. Differences in temperature and matter creation supposedly led to clumping and eventually the formation of galaxies, stars and planets.

However, recent research studies undertaken by the scientists at CERN and Case Western University in the US have questioned the authenticity of the WMAP interpretations (Schwarz et al. 2004). Although most cosmologists think that the tiny variations in the temperature of the CMB are related to quantum fluctuations in the early Universe, Starkmen and Schwarz (2005) have reported that some of these variations are due to processes occurring in our solar system. According to their findings, the tiny temperature variations (0.00003°C) detected have a strong statistical connection with the solar system, and has nothing to do with a Big Bang.

In fact, the claim for uniformity in the CMB, is just not true. Instead of variations which are as little as one-millionth of a degree, there are regions of space, vast

voids, where the temperature of the CMB fluctuates significantly from surrounding space (Rudnick et al., 2007). For example, a black hole (Joseph 2010a) or void, over a billion light-years across, in the constellation of Eridnus, has apparently swallowed up all galaxies, gas, and light, including radiation from the CMB (Rudnick et al., 2007). Based on an analysis of the NRAO VLA Sky Survey (NVSS) data, Rudnick et al. (2007) discovered that there was a significant absence of galaxies in the constellation of Eridnus and which was also sucking in thermal energy and even consuming the cold from the CMB which is dragged inside. Joseph (2010a) argues for the presence of a "black hole" that the estimates must have gravity-mass of thousands of entire galaxies, such that even the energy of the CMB can be captured as the temperature of the hole is lower than the CMB. Holes of all size permeate the universe, according to Joseph (2010). If correct, then the overall temperature of the CMB and its fluctuations would have nothing to do with a Big Bang, but would be due to holes in space time which consume matter, gravity, energy, and some of which emit thermal energy in the process (Joseph 2010ab).

Van Flandern (2002) also notes that the "Big Bang offers no explanation for the kind of intensity variations with wavelength seen in radio galaxies" which he believes must be a function of absorption by unknown stellar material within deep space: "The amount of radiation emitted by distant galaxies falls with increasing wavelengths, as expected if the longer wavelengths are scattered by the intergalactic medium. For example, the brightness ratio of radio galaxies at infrared and radio wavelengths changes with distance in a way which implies absorption. Basically, this means that the longer wavelengths are more easily absorbed by material between the galaxies. But then the microwave radiation (between the two wavelengths) should be absorbed by that medium too, and has no chance to reach us from such great distances, or to remain perfectly uniform while doing so. It must instead result from the radiation of microwaves could not

be coming directly to us from a distance beyond all the galaxies, and therefore that the Big Bang theory cannot be correct."

In addition, the WMAP, which supports the "concordance (Λ-CDM) model" of the Universe with up to 73% dark energy, 23% dark matter and bare 4% comprising all the matter in observable universe, has been under attack in recent years. Critics have complained that claims for the existence of invisible, unknown forces, to support a theory where it is admitted that over 90% of the universe it seeks to explain cannot even be detected, hardly seems worthy of being called "science."

Surveys of distant cluster of galaxies undertaken by an international group of astronomers, European Space Agency's XMM-Newton satellite observatory has also cast doubt on the existence of dark energy itself (Vauclair et al. 2003). Moreover, it was found that clusters of galaxies in the distant universe were not found to be similar to those located closer to Earth. They seem to release more x-rays. These findings also indicate that the universe must be a high-density environment which is a clear contradiction to the popular "concordance model."

### 4. Early Galaxies

Combining Advanced camera for Survey (ACS) and the Infrared Camera for Multi-object Spectrometer (NICMOS), the Hubble Ultra Deep Field (HUDF) has revealed the presence of estimated 10,000 fully formed galaxies in a patch of sky in the constellation, Formax - a region just below the constellation, Orion (NASA News Release 2005). According to the NASA interpretation, these fully formed galaxies emerged just 700 million years after the Big Bang, when the universe was barely 5% of its current age ( $z \sim 7$ ).

Also, using ISAAC near- infrared instrument aboard ESO's Very Large Telescope(VLT), and the phenomenon of gravitational lensing, a team of French and Swiss astronomers using Very Large Telescope (VLT) of the European

Southern Observatory, have identified an extremely faint galaxy, Abell 1835 IRI 1916 at z=10 (Pello et al. 2004).

According to their interpretations (Pello et al., 2004) Abell 1835 must have formed just 460 million years after the universe was born, during the "Dark Age" when the first stars and galaxies were supposedly being born More recently, fully formed galaxies were discovered which are at a greater distance, over 13.1 billion light years (American Astronomical Society 2010), and which must have already been billions of years in age, over 13 billion years ago (Joseph 2010a).

However, there are many problems with these interpretations. First and foremost, they are based on an Earth-centered universe (Joseph 2010a); all estimates of time are based on how distant these galaxies are from Earth. As Earth is not "ground zero" for the Big Bang, then distance from Earth have nothing to do with the age of these galaxies (Joseph 2010a). Second, the claims that these are "primitive" galaxies are based on light waves which could be interpreted to suggest they are metal poor. Metal poor, it is claimed, indicates a young, primitive galaxy. However, our own Milky Way galaxy is orbited by two very old metal poor dwarf galaxies, Sagittarius Dwarf Elliptical Galaxy and the Canis Major Dwarf Galaxy (Chou, et al. 2009; Ibata et al. 1997; Majewski et al. 2003; Martin et al., 2004) whereas the Milky Way is believed to be 13.6 billion years in age (Pasquini et al. 2005). Metal poor is not an indication of "primitiveness" or youthfulness as fully formed ancient galaxies near our Milky Way are also metal poor (Van Flandern 2002). In fact, lots of metal has been detected in distant quasars and galaxies (Van Flandern 2002), and if distance is related to age, this means that many of the oldest, most distant galaxies are metal rich; and this defies the predictions of the Big Bang.

Therefore, there are fully formed distant galaxies that must have already been billions of years old over 13 billion years ago; which would make them older than the Big Bang. Then there is the problem of the oldest globular clusters so far discovered, whose ages are in excess of 16 billion years (Van Flandern 2002).

The Milky Way and other galaxies are also so old that they must have formed before the so called "Dark Ages" and thus almost immediately after the Big Bang, which is not consistent with theory.

Also, images taken with the Hubble Space Telescope and other larger telescopes show that no two galaxies are alike, and the endless varieties of galactic forms pose grave challenges to the theory governing evolution of the diverse galactic shapes.

Using the Infrared Array Camera (IRAC) aboard NASA's Spitzer Space Telescope, astronomers have detected about a dozen very red galaxies at a distance of 10 to12 billion light years from Earth (cfa Harvard 2005). According to the Big Bang model, these galaxies existed when the universe was only about 1/5 of its present age of 13.75 billion years. The unpredicted existence of "red and dead" galaxies so early in the universe challenges Big Bang theories relating to galaxy formation (cfa Harvard 2005). Analysis showed that galaxies exhibit a large range of properties. Young galaxies with and without lots of dust, and old galaxies with and without dust. There is as much variety in the so called "early universe" as we see around "today" in galaxies closer to Earth.

Moreover, Spitzer Space Telescope, which is sensitive to the light from older and redder stars, has also revealed evidence for mature stars in less massive galaxies at similar distances (Spitzer 2005), when the Universe was supposedly less than one billion years old.

### 5. Gravitational - wave Background

One of the acid tests relating to the validity of the Big Bang model is detection of remnant of gravity waves from the earliest epoch of the universe. Existence of gravitational - wave background, predicted by Einstein in 1916 in his general theory of relativity, is expected from the violent early moments of the Big Bang much like the cosmic microwave background that fills the sky with radio waves

from the early universe. While the microwave background originated 380,000 years after the Big Bang, gravitational – wave background purportedly come directly from events in the first minute after the Big Bang. As per Einstein's prediction, the cataclysmic Big Bang is believed to have created a flood of gravitational waves – ripples in the fabric of space-time that still fill the universe, albeit at a very feeble strength to be discernible by the conventional astronomical tools, and carry information about the universe as it was in the immediate aftermath of the Big Bang.

These waves should be observed as the "stochastic (random) background" – analogous to a superposition of many waves of different size and directions on the surface of a pond. The amplitude of the background is directly related to the parameters that govern the behaviour of the universe during the first minute after the Big Bang. The primordial stochastic gravitational waves are the warps, twists, and bends in space-time that were laid down as universe expanded from its earliest moments to the present.

The LIGO (Laser Interferometer and Gravitational Wave Observatory - jointly managed by MIT and Caltech, USA) and GEO 600 (the German-UK interferometer detector) have been actively searching for the gravity waves since 2002. The Italian Virgo interferometer joined the search in 2007. As per a recent report published in *Nature*, stochastic background of the gravitational waves, expected as unique signature from the earliest moment of evolution of the universe, has not been discovered despite 2 years of sustained search for gravity waves (LIGO et al. 2009), putting a serious question mark on the validity of the inflationary Big Bang model as viable explanation for origin of the universe. The above finding is based on the analysis of data collected by the LIGO and Virgo interferometers during 2005-07. The LIGO interferometer comprises a 2 km and a 4 km detector in Hanford (Washington), and a 4 km instrument in Livingston (Louisiana), USA. Each of the L – shaped interferometer uses a laser split into two beams that travel back and forth down the long interferometer arms. The

two beams are used to monitor the difference between the two interferometer arm lengths. According to the general theory of relativity, one interferometer arm is slightly stretched while the other is slightly compressed when a gravitational wave passes by. Lasers are sensitive enough to measure changes in each arm's length as small as a thousandth the diameter of an atomic nucleus.

# 6. Rivers of Galaxies Flowing in the Wrong Direction

The Big Bang predicts general uniformity in the trajectory of galaxies, and yet, contrary to this theory (Joseph 2010a), there are galaxies crashing into each other from every conceivable direction. There are in fact rivers of galaxies flowing in the wrong direction, including local galaxies who streaming motions are too high for a finite universe that is supposed to be everywhere uniform (Van Flandern 2002).

As summarized by Van Flandern (2002): "The average redshift for galaxies of a given brightness differs on opposite sides of the sky. The Big Bang interprets this as the existence of a puzzling group flow of galaxies relative to the microwave radiation on scales of at least 130 Mpc. Earlier, the existence of this flow led to the hypothesis of a "Great Attractor" pulling all these galaxies in its direction. But in newer studies, no backside infall was found on the other side of the hypothetical feature. Instead, there is streaming on both sides of us out to 60-70 Mpc in a consistent direction relative to the microwave "background". The only Big Bang alternative to the apparent result of large-scale streaming of galaxies is that the microwave radiation is in motion relative to us", a result which is contrary to the theory of the Big Bang.

Moreover, at the center of the local supercluster, 250 mly away in the direction of the Hydra and Centaurus constellations, rivers of galaxies over a region of hundreds of million light years across, are all flowing in the same direction; an "anomaly," which defies Big Bang predictions, and is thus attributed to a "Great Attractor" the identify of which is unknown.

### 7. Constancy of Speed of Light

One of the basic assumptions of Einstein's general theory of relativity, is the constancy of the speed of light. A varying speed of light contradicts Einstein's theory of relativity, and conflicts with the Big Bang model for the universe. In recent years, the speed of light has been observed to have exceeded the speed of 300,000 km/sec, albeit over short range, in quantum tunneling experiments (Landauer 1993, Brown 1995). This has led some to claim that light moved faster during the early stages of the universe. For example, the evidence for variations in the fine-structure constant,  $\alpha$  (= e<sup>2</sup>/ ħc) - a measurement of the strength of electromagnetic interaction between photons and electrons based on measurement of light travelling billions of years from quasars (Davies, et al 2002) has been used to claim that the speed of light was faster than its current speed some 6 to 10 billion years ago. The fine-structure is believed to be slowly increasing over cosmic timescales.

The laws governing the physical world cannot afford to be selective in their attributes, simply for the sake of saving a theory. Constancy of speed of light has to be uniform in all epochs of time whether it is nascent universe or the mature universe we are currently in, if general relativity, whose backward extrapolation leads to the state of Big Bang, is without any flaw.

#### 8. Oldest Planet

In July 2003, the oldest planet yet was discovered, a huge gaseous object equivalent to 2.5 times the size of Jupiter whose origin dates back to about 13 billion years (at  $z \sim 7$ ). This ancient planet was located by the Hubble Space the Telescope near the core of the ancient globular cluster M - 4 located some 7,200 light years away in the northern - summer constellation of Scorpius (Hansen et al. 2003). This discovery challenged a widely held view among astrophysicists that planets could not have originated so early because the Universe had yet to generate heavy elements needed to make them.

Planet-making ingredients include iron, silicon and other elements heavier than helium and hydrogen. These so-called metallic elements are cooked in the nuclear furnaces of stars, and accumulate from the ashes of dying stars (supernovae), which are recycled in new stars and their families of planets (Joseph and Schild 2010).

Planets 13 billion years in age, nearby galaxies 13.6 billion years in age, distant galaxies billions of years older than the supposed Big Bang, and the existence of Great Galactic Walls that took from 80 billion to 250 billion years to form, do not at all support the Big Bang theory.

# 9. Future Probes

We are presently in a "golden age" of cosmological discoveries. Astronomers working on the WMAP mission stunned the scientific community with their announcement that the first generation stars in the universe were surprisingly born just after 200 million years of the Big Bang birth of the cosmos. Of course, the fact is, the true age of the universe is unknown, and since its inception, the age of the universe has been steadily pushed backwards in time, from 2 billion year to 8 billion after it was determined the Earth was 4.6 billion years in age, and now the estimates are 13.75 billion years.

With ten times the light-gathering power of Hubble, the James Webb Space Telescope (JWST), successor to the HST due to be launched in 2014, may well detect ever more distant galaxies. Likewise, the ultra-high resolution radio telescopes such as Atacama Large Millimeter Array (ALMA) in Chile which is to become operational in 2012, will be peering still deeper into the universe, and probably pushing the hypothetical Big Bang further backward in time as ever more distant galaxies are detected.

#### 10. Conclusion

There is a growing body of evidence which demonstrates the Universe could not have begun with a Big Bang 13.75 billion years ago. Indeed, the day may come when it is determined there never was a "Big Bang" and cosmologists of the future will only gaze back in wonder at how anyone could have believed in a creation event which was refuted by so much contradictory evidence.

### **References:**

American Astronomical Society (2010). Jan. 6, 2010, at the 215th meeting of the American Astronomical Society in Washington, D.C. Arp, H.C., G. Burbidge, Hoyle, F. Narlikar, J.V. & Wickramasinghe, N.C. (1990). The Extragalactic Universe: An Alternative View. Nature, **346**, 897-812. Benett, C.L. et al. (2003). WMAP. Astrophy. J. Suppl. 148, 1-27. Brown, Julian. (1995). Where Two Worlds Meet. New Scientist, **146**, 26-30. Chapline, G. (2005). ArXiv, http://arxiv.org/abs/astro-ph/0503200 Chou, M-I. et al., (2009). A Two Micron All-Sky Survey View of the Sagittarius Dwarf Galaxy. ArXiv, http://arxiv.org/pdf/0911.4364 Davies, P.C.W., Davis, T. M. & Lineweaver, C. H. (2002).Cosmology : Do Black Holes constrain varying constants? Nature, **418**, 602-603. Geller, M.J. & Huchra, J.P. (1990). Mapping the Universe. Science, **246**, 897-903. Got III J. Richard et al. (2005). A Map of the Universe. Astrophys. J., 624, 463-484. ArXiv, http://arxiv.org/abs/astro-ph/0310571 Harrison, E.R. (1993). Astrophy. J., 403, 28. Harrison, E.R. (1981). 'Cosmology, The Science of Universe', Cambridge Press, pp. 208-244. http://www.jwst.nasa.gov/

Hansen, Brad, et al. (2003).Science **301**,193-196

Hubble, E. (1937).'The Observational Approach to Cosmology', Oxford University Press.

Ibata, R. A. Wyse, R. F. G. Gilmore, G. Irwin & M. J. Suntzeff, N. B. (1997). The Kinematics, Orbit, and Survival of the Sagittarius Dwarf Spheroidal Galaxy. The Astronomical Journal, **113**(2), 634-655.

Joseph, R. (2009). The Myth of the Big Bang. Cosmology.com/BigBangMyth.html Joseph R. (2010a). The Infinite Universe: Black Holes, Dark Matter, Gravity, Life, and the Micro-Macro Cosmos. Journal of Cosmology, **6**, 854-874.

Joseph, R. (2010b). The Quantum Cosmos and Micro-Universe: Black Holes,

Gravity, Elementary Particles, and the Destruction and Creation of Matter.

Journal of Cosmology, 2010, **4**, 780-800.

Joseph, R., Schild, R. (2010). Biological Cosmology and the Origins of Life in the Universe. Journal of Cosmology, **5**, 1040-1090.

Kovac, J.M. et al. (2002). Detection of Polarization in the Cosmic Microwave Background using DASI. Nature, **420**, 772-787. ArXiv, <u>http://arxiv.org/abs/astro-ph/0209478</u>

Lal, A.K .(2008). Origin of Life, Astrophysics & Space Science, **317**, 267-278. ArXiv, <u>http://arxiv.org/abs/0907.3552</u>

Lerner, E.G. (1990). Aerospace America, March issue, pp. 38-43

Lerner, E.J. (1991), The Big Bang Never Happened, Random House, New York, pp. 23 & 28.

Landauer, Rolf. (1993). Light faster than light? Nature, **365**, 692-693.

The LIGO Scientific Collaboration & the Virgo Collaboration. (2009).Nature, **460**, 990-994

Longair, Malcolm S. (1995). 'The Physics of Background Radiation', in 'The Deep Universe', eds. Binggeli, B. and Buser, R., Springer, Berlin, pp. 369.

Majewski. S. R., et al. (2003). A 2MASS All-Sky View of the Sagittarius Dwarf Galaxy: I. Morphology of the Sagittarius Core and Tidal Arms. Astrophys.J. **599** (2003) 1082-1115.

Martin, N. F. (2004)A dwarf galaxy remnant in Canis Major: the fossil of an inplane accretion onto the Milky Way. Mon.Not.Roy.Astron.Soc. **348**:12. Narlikar, J.V. (1993). 'Introduction to Cosmology', Cambridge Press, pp. 94.

NASA finds 'big baby' galaxies in newborn Universe, NASA Release

dt. September 27,2005.

http://spitzer.caltech.edu/news/219-ssc2005-19-NASA-Finds-Big-Baby-Galaxiesin-Newborn-Universe

Parker, Barry (1993). 'The Vindication of the Big Bang', Plenum Press, pp.76-77. Pasquin, L., et al. (2005). Early star formation in the Galaxy from beryllium and oxygen abundances Astronomy & Astrophysics **436**, L57-L60.

Peebles, P. James E. (2001). Making Sense of Modern Cosmology, Scientific American, **277**, 54-55.

Pello, R. et al. (2004). Astronomy & Astrophysics, 416, L 35-40.

Penzias, A.A. & Wilson, R.W. (1965). Astrophys. J.142, 419-421.

Perlmutter, S., et al. (1998). Nature, **391**, 51-54.

Ratcliffe, H., (2010). Anomalous Redshift Data and the Myth of Cosmological Distance. Journal of Cosmology, 2010, **4**, 693-718.

Schmidt, B. P., et al. (1998). The high-z supernova search: Measuring Cosmic Deceleration and Global Curvature of the Universe using type Ia Supernovae. Astrophys. J., **507**, 46-63.

Schwarz D. et al. (2004). Is the Low-I Microwave Background Cosmic? Physical Review Letters, **93**, 221-301.

Starkman, Glen D. & Schwarz, Dominik J. (2005) .Is the Universe Out of Tune? Scientific American, **293**, 49-55.

Tully, R.B. (1986). Astrophys. J. 303, 25-38.

Van Flandern, T. C. (2002). The Top 30 Problems with the Big Bang. Meta Research Bulletin, **11**, 6-13.

Vauclair, S.C. et al. (2003). Cosmological implications from the high redshift

L - T relation of X-ray clusters Astronomy & Astrophysics, **412**, L-37-L41

Cfa-Harvard (2005). 'Young Universe looks like a Vegetable Soup',

http://cfa-www.Harvard.edu/press/pr200508.html

www://eso.org/projects/alma/

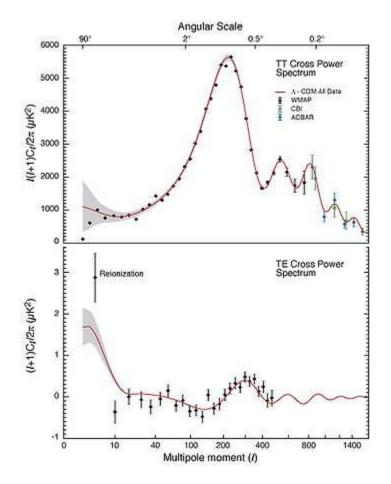


Fig. 1&2 : Comparison of the predictions of the standard Big Bang model with experimental measurements. The power spectrum of the cosmic microwave background radiation anisotropy is plotted in terms of the angular scale (or multipole moment) (top)

Credit : NASA/WMAP Science Team

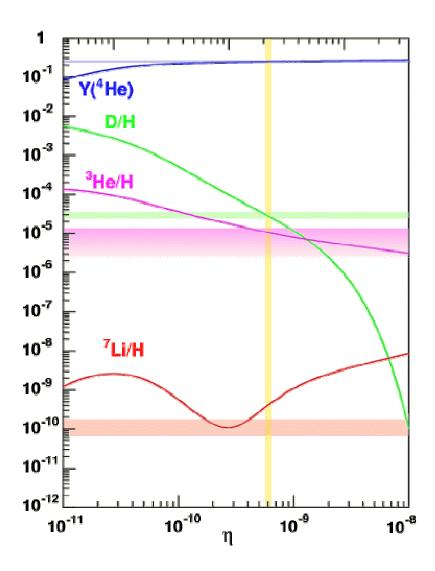


Fig. 3 : Relative abundances of lighter elements (curves indicate the theoretical predictions from Big Bang nucleosynthesis, the horizontal stripes the values that follow from observations)

Adapted from an image by E. Vangioni, Institut d'Astrophysique de Paris

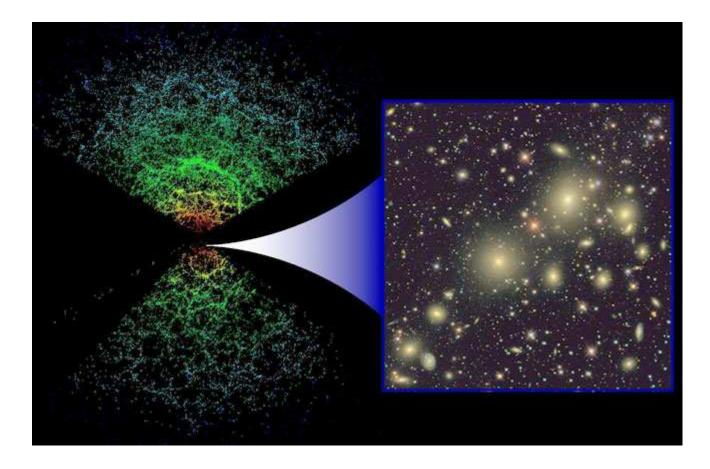


Fig. 4 : SDSS 3D Universe Map

Credit: Sloan Digital Sky Survey Team, NASA, NSF, DOE

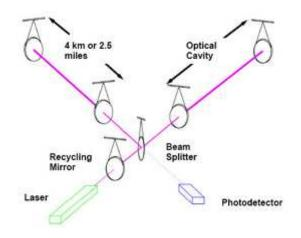


Fig. 5 Schematic diagram of Laser Interferometer Gravitational-wave Observatory

Credit : http://space.mit.edu/LIGO/more.html