Silicon Based Ball Lightning Globule Structures and Signs For accumulation and retarded decrease of tunneling energy bullets.

Leo Vuyk, Architect, Rotterdam, the Netherlands. LeoVuyk@Gmail.com

Abstract,

Recently performed Silicon based Ball Lightning experiments done by two different laboratories have both produced rest products in the form of Silicon globules, both with unusual complex internal and external structures.

These Silicon globule structures show strong differences with normal Silicon matter, which was reason to compare these complexities in detail and make suggestions for future research.

Introduction.

It was the team of professor Ronald Dekker of the TU Delft, the Netherlands, who found for the first time "Silicon residues" or globules as the result of the well known Plasma ball production (ball Lightning) by strong DC discharge through Silicon wafers.

Later (2012) I decided to repeat this experiment supported by R.Dekker, but with slightly different DC power settings and lab conditions which produced also small but different shaped silicon globules.

These globules showed clear structural external and internal differences compared to the silicon residues with globule shape produced by R.Dekker. et al.

In both experiments the resulting silicon globules showed evidence of internal channels or holes which seem to have played an energetic tunnelling role in the slow coagulation of the initial liquid silicon plasma droplets.

Both findings are reason to compare these differences in detail and make suggestions for future research.

Experiment 1.

Description made by R.Dekker's of his experiment. [ref: 19] (quotation)

Introduction

Observations of ball lightning have been reported for centuries, but the origin of this phenomenon remains an enigma. The "average" ball lightning appears as a sphere with a diameter of 300 mm, a lifetime of about 10 s, and a luminosity similar to a 100 W lamp. It floats freely through the air, and ends either in an explosion, or by simply fading from view.

With these lines John Abrahanson and James Dinniss introduce the ball lightning phenomenon in their letter to Nature [1]. In this letter they report on the outline of a model that possibly accounts for the observed characteristics of these ball lightnings. They propose that ball lightning is due to oxidation of silicon nano-particles in the atmosphere. The silicon nano particles are formed as a result of a reaction of silicon oxides and carbon in the soil during a lightning strike.

To test this theory, Gerson Paiva et al. performed a simple experiment whereby an electric arc discharge from a carbon electrode to pure silicon generated luminous balls which, apart from the fact that they are much smaller, in many ways resemble ball lightnings [2]. On this site a

description of their experiment including a video can be found [3]. Martijn Goosens and I are both involved in research on silicon devices at NXP Semiconductors & Philips Research in Eindhoven, Holland. So obviously we were intrigued by the results of Paiva et al., and we decided to repeat the experiment. To our astonishment we more or less observed the same phenomena! This page gives a short overview of our "Friday Afternoon" experiment. Before anybody starts to write us angry e-mails, let me start by saying that we by no means claim to have produced a real ball lightning. We have only observed some curious ball shaped objects with some of the properties attributed to ball lightnings......

.....After a few seconds of "probing around" with the graphite rod, the silicon wafer is reduced into a heap of small silicon fragments. It is at this point that the ball lightning like spheres start to appear.

The spheres have the size of about 2-3 mm. On the movies and photographs they appear to be larger because they over-expose the sensor in the camera. The spheres are quite different from normal sparks. The sparks emitted from the arc usually bounce one or perhaps two times, and then fade away. The spheres on the other hand live much longer, up to 6-8 seconds. They bounce around in various directions. As can be seen in the video, the height of the bounces varies. Careful examination of the video in slow motion reveals that some bounces are much higher than the previous bounce. The energy needed for this increase in height might come from the heat in the sphere, from an exothermic reaction going on in the sphere, or from rotational energy, if indeed the sphere is rotating. After the sphere extinguishes sometimes a residue seems to remain.

Personally I am still not fully convinced that the spheres are not just oddly behaving sparks. However, we showed the videos to some professional welders, who spend their whole life amongst welding sparks. They assured us that they had never seen sparks behaving in this way. But then again, they are not welding silicon with carbon electrodes! Also the bystanders who witnessed the experiment were convinced that the spheres were quite different in behaviour from regular sparks. (end of quotation) Silicon globules as the result of the Silicon Ball Lightning experiment made by Ronald Dekker et al. (TuDelft The Netherlands).




Figure 1, Image of some silicon nuclei, all with globular shape and equipped with one large and several smaller appendices and diameters between 0.4 and 0.8 mm

Silicon globule with curved silicon trunk (A) and several smaller silicon bubbles (B) at the Silicon globular surface. Only the large silicon globule shows intense oxidation at the surface.

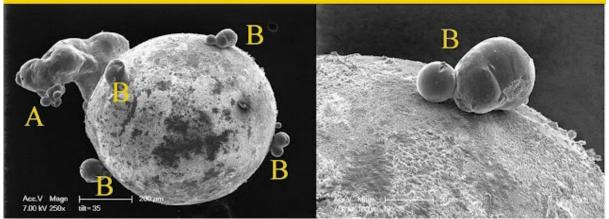


Figure 2, A remarkable globular nucleus: (Dekker at al) equipped with several small globules- and only ONE larger appendix (TRUNK A) without the oxidation skin observed at the Silicon globule.




Figure 3, Examples of possible energetic tunneling locations in sectional view. A: is a large central hole presenting an irregular shape with "arms" suggesting the beginning of the splitting process?

B and C: sectional view of different energy tunneling results.

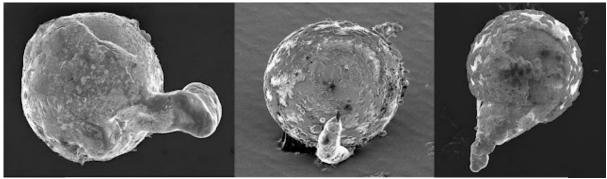


Figure 4, Examples of large appendices or energy tunneling trunks or funnels. (Dekker et al) Curved trunks are an indication for extra spin of the silicon globule at the end of the journey. (see also the "roundabouts" observed at the black scorch traces. figure 8)

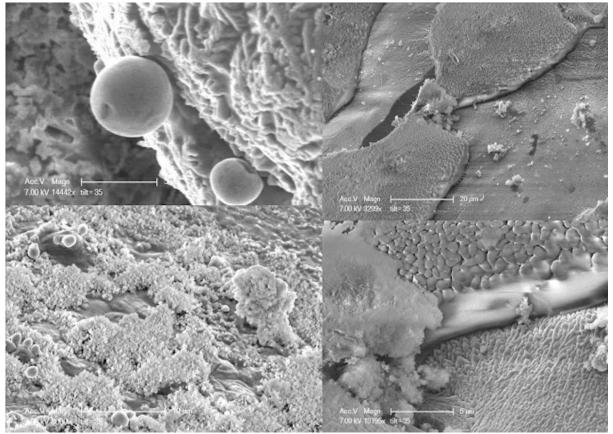



Figure 5, Examples of small "naked" micro silicon globules supposed to represent the energy bullet tunneling exit



Sectional view of a Silicon globule of the Silicon Ball Lightning experiment made by R. Dek-

Figure 6,

Figure 6: Sectional views.

A; Future metallurgical research should define which molecules are gathered here.

B; Future research should produce clues why the Oxidation skin is monolithic and has a very thin boundary layer (D)

C: This double hole could be representing the curved energy exit tunnel as the origin of the nearby located trunk shaped appendix.(A)

Oxidation deffects, curved appendices and Macro-Casimir compactification of granulates inside Silicon Ball Lightning globules (photos by R. Dekker at al. TuDelft the Netherlands)

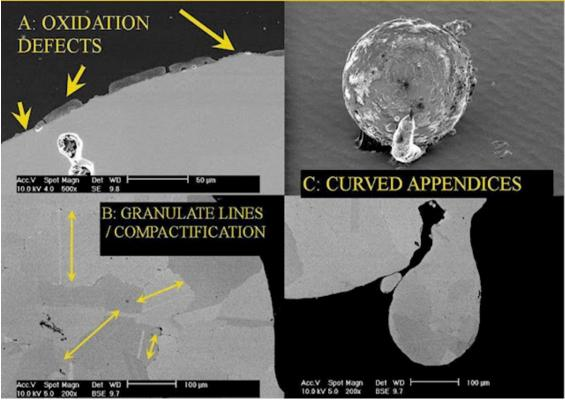


Figure 7,

Figure 8: Silicon Ball Lightnings leaving black scorch traces on (horizontal) paper, some with regular white bouncing contact points (ABCD).

Two traces are equipped with strange roundabouts (due to local silicon nucleus rotation?) at the end of the bouncing traces (A, C and D).

Future experiments should focus on these roundabouts, because it is assumed that here we will find silicon nuclei equipped with "Curved Trunks or Funnels" as the tunneling ejecting result of the large micro black hole.

Two aberrant rectangular scorches are observed at (E,F) assumed to be the scorching result of hot silicon particles without internal micro black holes.

Black scorche traces left behind on paper by glowing silicon entities. A,C,D: "roundabout" combined curved tail structure. B+G with a curved line structure. E,F: with rectangular shape. (R.Dekker et al. TuDelft the Netherlands)




Figure 8,

4x different shaped Silicon globules created by direct 150 Amp-50V. Discharge. Three balls (A<B<D) showing external funnels. One ball (C) has a hollow interior.




Figure 9. 4x silicon globules made by L.Vuyk and N.Vuyk. sept 2012. Globule C shows traces of energy bullet explosion.

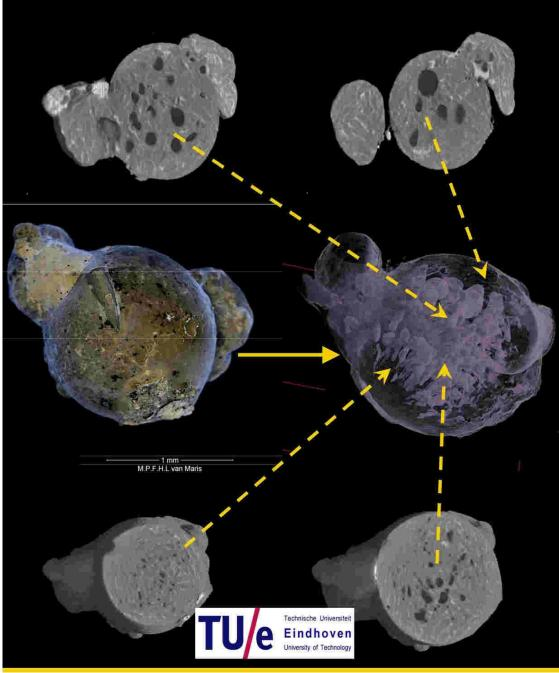


Figure 10, Internal Silicon globule structure made by 2D and 3D Nano CT scan at the University of Eindhoven (NL) Internal roughly linear cone shaped hollow bullet energy tunneling channels are observed, in black color at the 4x cross sections.

Discussion.

The production of silicon globules by discharge of silicon wafers with different DC voltages and Amps seem to produce silicon globules with different shapes, structures and energy tunnelling characteristics.

The differences of the silicon globules produced with High Amps and Low Amps can be described as follows.

High Amps globule characteristics are:

Small globule : 0.5-0.8 mm diameter. (fig. 1) Small energy tunnelling diameters inside the globules . (fig 3, B and C) Large numbers of external micro globules found at some globule surfaces. (fig 5) At least one large silicon funnel observed at the outside of the globule. (fig 1 and 4)

Low Amps globule characteristics are;

Larger globules: 0.8-1.4 mm diameter (fig 10) Larger energy tunnelling diameters (fig 10) Small numbers of external micro globules found at the globule surface. (fig 9) No large silicon funnel observed at the outside of the globule. (fig 9) One exploded hollow globule is observed. (fig 9)

New Physics?

Contempory Physics seems to be not able to explain several characteristics of the silicon globules and their long lasting lifetime observed after silicon discharge in the lab. It looks as if the silicon globules are able to accumulate and release energy for several seconds after the discharge action.

In addition I suggest that the accumulated energy comes in the form of travelling energy "bullets" responsible for the tunnelling of hollow channels inside the globules and for the singular external funnels outside the globules mostly observed at high amps globules..

Reason to support more research in detail on this subject.

Other examples of silicon based ball lightning.

Other explanations for spinning and self propulsion of silicon based ball lightning is given by: Gerson S. Paiva and Carlton A. Taft, Centro Brasileiro de Pesquisas Físicas, 22290-180, Rio de Janeiro, Brazil.

called: SELF-PROPULSION OF LEIDENFROST SILICON BALL LIGHTNING http://sbpmat.org.br/9encontro/especific_files/papers/B532.pdf

They suggested that when lightning strikes a surface, like the Earth's silica-rich soil, a vapor is formed. This silicon vapor may condense into particles that combine with oxygen in the air to slowly burn with the chemical energy of oxidation.

National geographic quote:

Pavão and Paiva have spent two years testing the theory with a simple experiment. They used electrodes to shock silicon wafers with enough electricity to create a silicon vapor. Most of the artificial orbs lasted two to five seconds, but at least one has survived as long as eight seconds—approximating natural ball lightning and far exceeding previous efforts to create the phenomenon in the lab.

References [1] viXra:1103.0068 Function Follows Form, at the Quantum Scale and Beyond. Authors: Leo Vuyk. [2] viXra:1103.0024 Quantum Gravity and Electro Magnetic Forces in FFF-Theory. Authors: Leo Vuyk. **Category:** Quantum Gravity and String Theory [3] viXra:1103.0015 Wavefunction Collapse and Human Choice-Making Inside an Entangled Mirror Symmetrical Multiverse. Authors: Leo Vuyk. Category: High Energy Particle Physics [4] viXra:1103.0011 An Alternative Black Hole, Provided with Entropy Decrease and Plasma Creation. Authors: Leo Vuyk Category: High Energy Particle Physics [5] viXra:1103.0002 **3-Dimensional String Based Alternative Particle Model.** Authors: Leo Vuyk. **Category:** High Energy Particle Physics [6] viXra:1102.0052 Construction Principles for Chiral "atoms of Spacetime Geometry". Authors: Leo Vuyk [7] viXra:1102.0054 Atomic Nuclear Geometry Based on Magic Number Logic. Authors: Leo Vuyk. Category: Nuclear and Atomic Physics [8] viXra:1102.0056 Experiments to Determine the Mass Related Lightspeed Extinction Volume Around the Earth and Around Spinning Objects in the Lab. Authors: Leo Vuyk. [9]viXra:1103.0097 **ZPE Zero Point Energy Examples Around Black Holes.**

Authors: Leo Vuyk [10] viXra:1104.0002 submitted on 1 Apr 2011 Stellar Anchor Black Holes as the Remnants of Former Herbig Haro Objects Authors: Leo Vuvk [11] viXra:1104.0044 Ball Lightning, Micro Comets, Sprite-Fireballs and X-Ray/gamma Flashes According to **Ouantum FFF Theory** Authors: Leo Vuyk [12] viXra:1104.0083 submitted on 28 Apr 2011 **Quantum FFF Theory in Posters.** Authors: Leo Vuyk [13] viXra:1108.0006 submitted on 3 Aug 2011 Mass in Motion in Quantum FFF Theory Authors: Leo Vuyk [14] Book: "The New God Particle and Free Will". Author: Leo Vuyk, LuLu publishers, 2008. ISBN number 978-1-4092-1031-3 http://www.amazon.co.uk/NEW-GOD-PARTICLE-FREE-WILL/dp/1409210316 [15] E-Book: "Zero Point Energy Black Holes" Author: Leo Vuyk, LuLu publishers, 2011. http://www.lulu.com/product/ebook/zero-point-energy-black-holes/152399515 [16] J. Abrahamson and James Dinniss, "Ball lightning caused by oxidation of nanoparticle networks from normal lightning strikes on soil," Nature, Vol. 403, 3 February 2000, pp. 519-521 [17] G.S. Paiva, A.C. Pavao, E.A. de Vasconcelos, O. Mendes jr., and E.F. da Silva jr., "Production of Ball-Lightning Like Luminous Balls by Electrical Discharge in Silicon," Phys. Rev. Letters, PRL 98, 048501 (2007), January 2007 [18] http://www.newscientist.com/article/mg19325863.500-lightning-balls-created-in-thelab.html [19] Artificial Ball Lightning produced in the laboratory !? M. Goossens, P. de Graaf, R. Dekker. http://www.dos4ever.com/bolbliksem/bolbliksem.html [20] Gerson S. Paiva and Carlton A. Taft Centro Brasileiro de Pesquisas Físicas, 22290-180, Rio de Janeiro, Brazil. called SELF-PROPULSION OF LEIDENFROST SILICON BALL LIGHTNING

http://sbpmat.org.br/9encontro/especific_files/papers/B532.pdf