# Eleyon CHEMISTRY REPORTS



DOI: 10.26524/cr1911

**Attenuated Total Reflection-Fourier Transform Infrared (ATR-FTIR)** Spectroscopy Study of the Nano Molecule C<sub>13</sub>H<sub>20</sub>BeLi<sub>2</sub>SeSi Using ab initio and Hartree-Fock Methods in the Basis Set RHF/CC-pVTZ and RHF/6-311G\*\* (3df, 3pd): An Experimental Challenge to Chemists

# Ricardo Gobato a, Marcia Regina Risso Gobato b, Alireza Heidari c,\*,

- <sup>a</sup> Laboratory of Biophysics and Molecular Modeling Genesis, State Secretariat for Education of Parana, Bela Vista do Paraiso, Parana, Brazil.
- <sup>b</sup> Seedling Growth Laboratory, Green Land Landscaping and Gardening, Bela Vista do Paraiso, Parana, Brazil.
- <sup>c</sup> Faculty of Chemistry, California South University, 14731 Comet St. Irvine, CA 92604, USA.

\*Corresponding Author scholar.researcher.scientist@gmail .com (A. Heidari)

Received: 12-01-2019 Accepted: 26-02-2019 ABSTRACT: The work characterizes the ATR-FTIR spectroscopy of the nano molecule C<sub>13</sub>H<sub>20</sub>BeLi<sub>2</sub>SeSi. Calculations obtained in the *ab initio* restrict Hartree-Fock method, on the basis set was used to indicate that the simulated molecule C<sub>13</sub>H<sub>20</sub>BeLi<sub>2</sub>SeSi features the structure polar-apolar-polar predominant. The basis set which was used that includes RHF/CC-pVTZ and RHF/6-311G\*\* (3df, 3pd). In the RHF/CC-pVTZ basis set, the charge density in relation to RHF/6-311G\*\* (3df, 3pd) is 50% lower. The length of the molecule C<sub>13</sub>H<sub>20</sub>BeLi<sub>2</sub>SeSi is of 15.799 (Å). The ATR-FTIR spectrum was calculated for indicating the characteristic of the nano molecule and their frequency (cm-1) were obtained in the basis set was used. The highest for ATR-FTIR scattering activities peaks are in the frequency 3.348 (cm<sup>-1</sup>) with 7.107609729 (Å<sup>4</sup>/amu) and 2.163 (cm<sup>-1</sup>) with 8.902805583 (Å<sup>4</sup>/amu) for RHF/CC-pVTZ and RHF/6-311G\*\* (3df, 3pd), respectively. As the bio-inorganic molecule C13H20BeLi2SeSi is the basis set for a new creation of a biomembrane, later calculations that challenge the current concepts of biomembrane should advance to such a purpose..

Keywords: Biomembrane, C<sub>13</sub>H<sub>20</sub>BeLi<sub>2</sub>SeSi, RHF/CC-pVTZ, Hartree-Fock Method, Nano Molecule, ATR-FTIR Spectroscopy, RHF/6-311G\*\* (3df, 3pd).

#### 1. Introduction.

Studies did not reveal any referential of the theme, finding only one work in (Gobato such as a new membrane may occur, micelles [1, 26-64]. et al., 2018) [1].

The calculation of the ATR-FTIR spectrum of the nano-molecule Genesis has the purpose of deepening the knowledge and characterization of this. The work characterizes the ATR-FTIR spectrum of the nano molecule C13H20BeLi2SeSi. Calculations obtained in the ab initio RHF (Restrict Hartree-Fock method) [2-14]. The basis set was used that includes RHF/CC-pVTZ [10-14] and RHF/6-311G\*\* (3df, 3pd) (Figure (1)) [7, 15-25].

The structure of the C<sub>13</sub>H<sub>20</sub>BeLi<sub>2</sub>SeSi is a bioinorganic seed molecule for a biomembrane genesis that defies the current concepts of a protective mantle structure of a cell such as biomenbrane to date is

works with promising and challenging. Leaving to the Biochemists characteristics studied here. There is an absence of a their experimental synthesis. Structures of a liquid crystal

# 2. Methods

#### 2.1. Hartree-Fock Methods

The full Hartree-Fock equations are given by:

$$\epsilon_{i}\psi_{i}(\mathbf{r}) = \left(-\frac{1}{2}\nabla^{2} + V_{ion}(\mathbf{r})\right)\psi_{i}(\mathbf{r})\sum_{j}\int d\mathbf{r}' \frac{|\psi_{j}(\mathbf{r}')|^{2}}{|\mathbf{r}-\mathbf{r}'|}\psi_{i}(\mathbf{r}) - \sum_{j}\delta_{\sigma_{i}\sigma_{j}}\int d\mathbf{r}' \frac{\psi_{j}^{*}(\mathbf{r}')\psi_{i}(\mathbf{r}')}{|\mathbf{r}-\mathbf{r}'|}\psi_{j}(\mathbf{r}). \tag{1}$$

The vast literature associated with these methods suggests that the following is a plausible hierarchy:

$$HF \ll MP2 \ll CISD \ll CCSD \ll CCSD (T) \ll FCI$$
 (2)

irrefutable, but the intermediate methods are less clear the equilibrium configuration of C<sub>13</sub>H<sub>20</sub>BeLi<sub>2</sub>SeSi molecule and depend on the type of chemical problem being using the GAMESS [15, 20]. The set of programs addressed. The use of HF [2-14] in the case of FCI was due to the computational cost.

#### 2.2. Hardware and Software

For calculations a computer models was used: Intel<sup>®</sup> Core<sup>TM</sup> i3-3220 CPU @ 3.3 GHz x 4 processors [65], Memory DDR3 4 GB, HD SATA WDC WD7500 AZEK-00RKKA0 750.1 GB and DVD-RAM SATA GH24NS9 ATAPI, Graphics Intel<sup>®</sup> Ivy Bridge [66].

The extremes of 'best', FCI, and 'worst', HF, are The ab initio calculations have been performed to study GaussView 5.0.8 [67], Mercury 3.8 [68], Avogadro [69, 70] are the advanced semantic chemical editor, visualization, and analysis platform and GAMESS [15, 20] is a computational chemistry software program and stands for General Atomic and Molecular Electronic Structure System [15, 20] set of programs.

> For calculations of computational dynamics, the Ubuntu Linux version 16.10 system was used. [71] The Graphic was edited in origin software, for comparison of the spectra obtained in the basis set was used. [72-295].

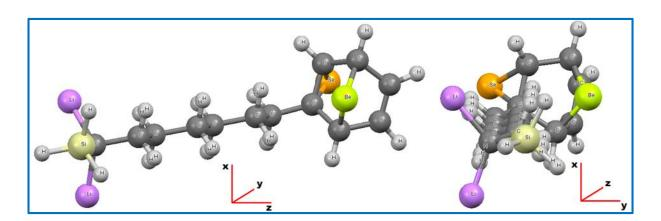
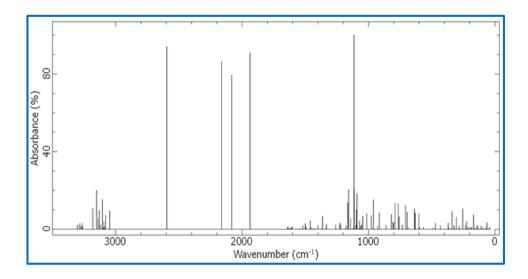
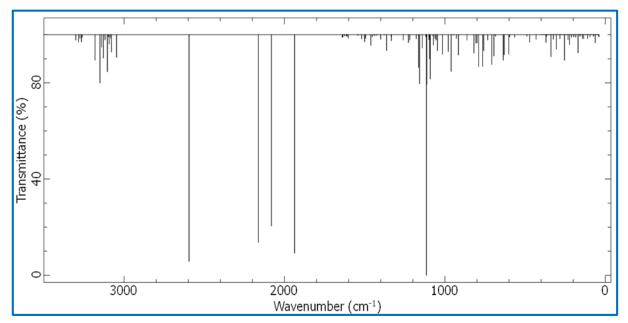
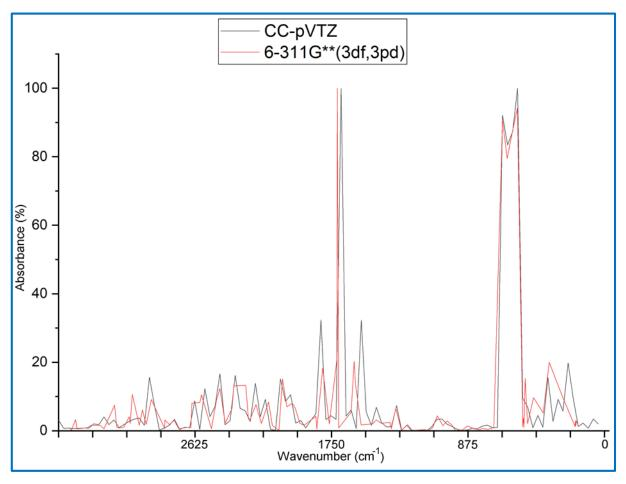


Figure 1. Representation of the molecular structure of C<sub>13</sub>H<sub>20</sub>BeLi<sub>2</sub>SeSi, obtained through computer via ab initio calculation method RHF/CC-pVTZ. [2-14] sets basis obtained using computer programs GAMESS [15, 20]. Images obtained in the software Mercury 3.8 [68]. Represented in bluish gray color the atom of silicon, in the purple color lithium, in the lemon yellow color beryllium, in the orange the selenium, in dark gray color carbon and in light gray color hydrogen. The image from left to right has a 90° rotation in the YZ plane, anti-clockwise. [1]

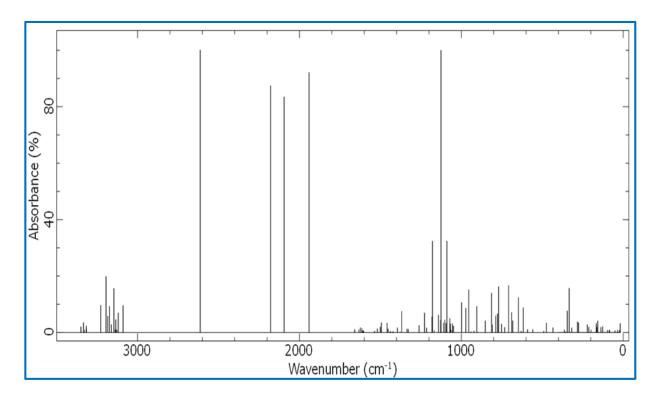


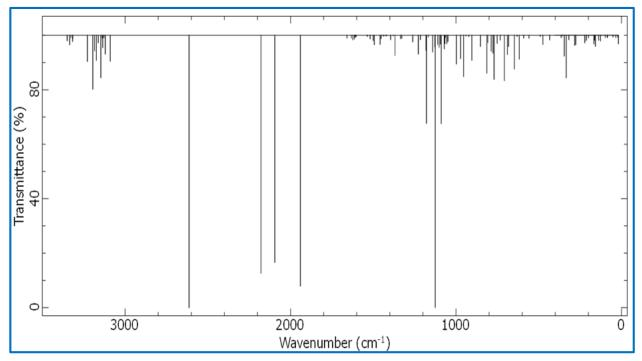


**Figure 2.** Characteristic ATR-FTIR spectrum is obtained using the *ab initio* HF method for the in basis set RHF/6-311G\*\*(3df,3pd) is obtained using computer software GAMESS [7]. Image is created by Avogadro software.



**Figure 3.** ATR-FTIR spectrum is obtained using the *ab initio* for the RHF method, in basis set RHF/6-311G\*\*(3df,3pd) in black color and 6-311G\*\*(3df, 3pd) in red color is obtained using computer software GAMESS.





**Figure 4.** Characteristic ATR-FTIR spectrum is obtained using the *ab initio* HF method for the RHF [5-6, 27-32] in basis set CC-pVTZ [66-70] is obtained using computer software GAMESS [7]. Image is created by Avogadro software.

Table 1. Table containing the frequency (cm<sup>-1</sup>) for intensity (km/mol) of the C<sub>13</sub>H<sub>20</sub>BeLi<sub>2</sub>SeSi molecule via *ab initio* methods, basis set RHF/CC-pVTZ [66, 67, 68, 69, 70] for the ATR-FTIR spectrum.

υ(cm-1)	I(km/mol)	υ(cm-1)	I(km/mol)	υ(cm-1)	I(km/mol)	υ(cm-1)	I(km/mol)	υ(cm-1)	I(km/mol)
18.3102	3.12029	433.7770	1.66974	953.8260	15.12960	1335.6300	1.20528	1940.7000	92.08140
21.8078	0.71641	474.6210	3.33766	972.1280	8.56993	1368.6100	7.38902	2094.8200	83.41340
33.8524	0.77400	490.5660	0.39700	998.0240	10.53800	1377.9600	0.19303	2178.4300	87.37120
50.7492	0.63010	558.7220	1.05878	1048.5900	2.26512	1394.9300	1.58394	2613.3900	100.00000
84.5077	0.72158	590.9540	1.00084	1055.4600	3.03114	1418.8000	0.14913	3089.6700	9.49051
86.6290	0.81646	617.3720	8.74975	1064.3500	0.81462	1424.6000	0.17433	3120.0100	6.88461
97.8753	0.74488	630.2770	0.38728	1067.4200	3.02414	1436.4400	0.31307	3128.3300	0.89217
126.2300	2.04010	647.2610	12.35180	1071.0300	4.96342	1441.4700	0.07686	3135.2400	4.50814
137.2420	1.79910	682.220	4.12012	1089.2000	32.38290	1452.5600	1.20736	3138.7500	1.03164
157.2190	4.05892	689.180	7.07040	1094.5300	3.21532	1458.8700	3.30915	3146.5000	15.56620
162.2760	1.79850	707.7970	16.62920	1101.9000	4.36570	1493.8200	3.44459	3162.1200	2.74526
166.1550	3.18327	732.6220	1.76020	1110.7000	3.36370	1500.5100	1.90950	3173.1800	9.21057
198.8160	0.89883	750.9170	2.93531	1125.4400	99.91360	1519.2200	1.26635	3184.0800	5.71116
212.1870	1.86318	769.8590	16.18050	1127.2300	4.28880	1535.0400	0.44678	3194.9900	19.79120
221.4760	2.72144	776.5010	6.54948	1141.0000	6.09320	1539.7800	0.07426	3227.8700	9.59669
275.6740	3.41994	787.0040	5.83286	1168.1800	0.62429	1602.1900	0.25765	3316.2100	1.26114
282.5210	3.70827	807.7180	2.65830	1178.4600	32.30970	1605.8200	0.68637	3317.1900	2.26056
317.5550	1.59558	813.4530	13.89200	1181.3800	5.50813	1609.5000	0.52610	3327.0400	0.77109
334.0370	15.62020	852.3830	4.08084	1215.0900	1.56665	1614.8500	1.36610	3334.5400	3.46058
345.6910	7.59721	904.1890	9.17924	1227.7900	6.88714	1623.7700	1.61794	3350.0700	1.98841
355.2290	0.19418	922.2350	0.47511	1261.0900	2.41179	1632.4000	0.92053	-	-
364.0620	0.83481	939.4860	0.16712	1327.9000	1.12109	1658.7900	0.99144	-	-

Table 2. Table containing the frequency (cm $^{-1}$ ) for intensity (km/mol) of the  $C_{13}H_{20}BeLi_2SeSi$  molecule via ab initio methods, basis set RHF/6-311G\*\*(3df,3pd) for the ATR-FTIR spectrum.

υ(cm <sup>-1</sup> )	I(km/mol)								
39.3690	0.88442	431.6630	1.86731	961.2390	15.18990	1335.2000	0.61688	1936.8100	90.76620
42.9230	0.17054	471.0440	3.03500	978.6680	6.97516	1363.7400	6.53782	2081.4900	79.45730
62.8276	3.28814	488.8260	0.53052	1014.2000	8.05159	1377.7200	0.11690	2163.2300	86.38250
72.7607	0.56446	565.7610	1.00387	1046.0600	6.55719	1400.1200	1.82204	2595.2400	94.17240

95.4188	0.93953	596.7290	0.90320	1054.4100	2.19171	1419.3300	0.02732	3047.1700	9.41218
110.8990	1.57280	601.6700	8.03745	1061.3600	1.55943	1427.2800	0.22738	3078.8700	7.12474
134.9660	1.59724	630.4860	8.28940	1071.3000	4.21379	1439.5600	0.32592	3085.2000	1.20834
143.0760	1.53324	636.1600	10.5322	1074.6700	0.45713	1444.6600	0.01565	3093.5400	3.80278
157.2930	0.56626	684.4380	0.59237	1091.0800	18.34260	1453.3800	0.89434	3097.2200	0.83218
169.6890	7.45772	694.3870	8.79184	1094.8200	9.94311	1461.7000	4.37660	3104.6000	15.30960
183.9920	1.02760	707.9310	12.31890	1099.3200	2.01902	1495.1500	1.47712	3118.7700	2.09616
196.8790	0.82397	732.9940	2.16414	1112.9700	20.63790	1500.4800	2.89203	3129.3600	9.65626
211.2970	1.02116	758.0280	6.54359	1114.8300	100.00000	1519.0400	1.63496	3139.2800	5.15606
223.0370	4.09832	765.1440	13.09780	1118.4500	0.82424	1530.0000	0.02538	3150.5300	19.99360
232.0380	2.05430	789.5390	13.26570	1141.2300	5.42491	1542.7200	0.26491	3181.2300	10.55820
254.8190	10.59520	800.1070	3.41912	1157.3900	20.3207	1602.4700	1.41178	3261.8500	1.17952
282.7950	1.64299	807.5460	3.44432	1164.5800	13.5674	1607.4500	0.51568	3265.5700	2.95239
304.7080	6.03544	818.8740	7.61634	1178.3700	1.67813	1612.6000	0.31253	3275.0900	1.44561
323.7190	1.83394	862.2680	2.15917	1219.2200	2.10679	1614.2400	0.64217	3284.3500	2.97161
338.6760	9.13437	915.2640	8.40579	1227.2900	3.20311	1624.6400	0.43792	3301.0100	2.20326
366.6460	0.63580	928.7170	1.53060	1259.7100	2.20450	1635.2700	0.87439	-	-
369.5700	3.13170	949.1460	0.13393	1333.4400	2.44035	1639.7600	1.06541	-	-

### 4. Discussions

The Figures (2-4) represent of the ATR-FTIR spectrum of  $C_{13}H_{20}BeLi_2SeSi$  - Frequency (cm<sup>-1</sup>) for ATR-FTIR scattering activities (SR, Å<sup>4</sup>/amu) - using computer programs GAMESS, in the *ab initio* for the Restrict Hartree-Fock method, in sets of basis RHF/CC-pVTZ and RHF/6-311G\*\*(3df, 3pd), obtained using computer software GAMESS. Graphic edited in origin software, for comparison of the spectra obtained in the basis set was used.

The Tables (1) and (2) present the ATR-FTIR spectrum frequencies for RHF/CC-pVTZ and RHF/6-311G\*\* (3df, 3pd), respectively, for ATR-FTIR scattering activities (SR, Å4/amu), SR > 1.

The highest for ATR-FTIR scattering activities peaks are in the frequency 3,348 (cm $^{-1}$ ) with 7.107609729 (Å $^4$ /amu) and 2,163 (cm $^{-1}$ ) with 8.902805583 (Å $^4$ /amu) for RHF/CC-pVTZ and RHF/6-311G\*\* (3df, 3pd), respectively.

It presents "fingerprint" between the intermediate frequency intervals presented in Tables (1) and (2).

Calculations obtained in the *ab initio* RHF method, on the basis set was used, indicate that the simulated molecule,  $C_{13}H_{20}BeLi_2SeSi$ , is acceptable by quantum chemistry. Its structure has polarity at its ends, having the characteristic polar-apolar-polar.

The RHF/6-311G\*\* (3df, 3pd) basis set exhibits the characteristic of the central chain, with a small density of negative charges, near the ends of the Carbons of this. In the RHF/CC-pVTZ base set, the charge density in relation to 6-311G (3df, 3pd) is 50% lower. It is characterized ATR-FTIR spectrum of the molecule  $C_{13}H_{20}BeLi_2SeSi$ , for absorbance and transmittance, in Hartree-Fock method in the basis set RHF/CC-pVTZ and 6-311G (3df, 3pd). The dipole moments CC-pTZV are 3.69% bigger than RHF/6-311G\*\* (3df, 3pd).

#### 5. Conclusions

The highest for ATR-FTIR scattering activities peaks are in the frequency 3,348 (cm $^{-1}$ ) with 7.107609729 (Å $^4$ /amu) and 2,163 cm $^{-1}$  with 8.902805583 (Å $^4$ /amu) for RHF/CC-pVTZ and RHF/ $^6$ -311G\*\* (3df, 3pd), respectively.

The ATR-FTIR spectrum was calculated, indicating the characteristic of the nano-molecule genesis.

Now the challenge is to build the basic structure of the bio-inorganic membrane. From the unimaginable, going where our mind can take us and build a new DNA, that nanomollecule. Characterized its ATR-FTIR spectrum and ATR-FTIR. Quantically calculated, accepted by quantum chemistry parameters, with *ab initio* methods, in the bases RHF/CC-pVTZ and 6-311G \*\* (3df, 3pd).

## 6. References

- [1] R. Gobato, A. Heidari, A. Mitra, The Creation of C<sub>13</sub>H<sub>20</sub>BeLi<sub>2</sub>SeSi. The Proposal of a Bio–Inorganic Molecule, Using *Ab Initio* Methods for The Genesis of a Nano Membrane, *Archives of Organic and Inorganic Chemical Science*, 3 (2018) 1-11.
- [2] I. N. Levine, Quantum Chemistry, (2003) (5<sup>th</sup> Ed) *Pearson Education* (Singapore) Pte. Ltd, Indian Branch, 482 F. I. E. Patparganj, Delhi 110 092, India.
- [3] A. Szabo, N. S. Ostlund, (1989) Modern Quantum Chemistry: Introduction to Advanced Electronic Structure Theory, *Dover Publications*, New York.
- [4] K. Ohno, K. Esfarjani, Y. Kawazoe, Computational Material Science, Springer-Verlag Berlin Heidelberg, 129 (1999) X329.
- [5] K. Wolfram, M. C. Hothausen, (2001) Introduction to DFT for Chemists, 2nd ed. Edition, *John Wiley & Sons, Inc,* New York.
- [6] P. Hohenberg, W. Kohn, Inhomogeneous electron gas, *Physical Review*, 136 (1964) B864–B871.
- [7] W. Kohn, L. J. Sham, Self-consistent equations including exchange and correlation effects, *Physical Review Journals Archive*, 140 (1965) A1133.
- [8] J. M. Thijssen, (2001) Computational Physics, *Cambridge University Press*, Cambridge.
- [9] J. P. Perdew M. Ernzerhof, K. Burke, Rationale for mixing exact exchange with density functional approximations, *The Journal of Chemical Physics*, 105 (1996) 9982–9985.
- [10] T. H. Dunning Jr, Gaussian basis sets for use in correlated molecular calculations, The atoms boron through neon and hydrogen, *The Journal of Chemical Physics*, 90 (1989) 1007–1023.
- [11] R. A. Kendall, T. H. Dunning Jr., R. J. Harrison, Electron affinities of the first-row atoms revisited. Systematic basis sets and wave function, *The Journal of Chemical Physics*, 96 (1992) 6796–6806.
- [12] D. E. Woon, T. H. Dunning Jr. Gaussian-basis sets for use in correlated molecular calculations. III. The atoms aluminum through argon, *The Journal of Chemical Physics*, 98 (1993) 1358–1371.
- [13] K. A. Peterson, D. E. Woon, T. H. Dunning Jr., Benchmark calculations with correlated molecular wave functions. IV. The classical barrier height of the H+H2 –; H2+H reaction, *The Journal of Chemical Physics*, 100 (1994) 7410–15.
- [14] A. K. Wilson, T. van Mourik, T. H. Dunning Jr., Gaussian basis sets for use in Correlated Molecular Calculations. Sextuple zeta correlation consistent basis sets for boron through neon, *Journal of Molecular Structure* (*Theochem*), 388 (1996) 339–349.

- [15] M. W. Schmidt, K. K. Baldridge, J. A. Boatz, S. T. Elbert, M. S. Gordon, J. H. Jensen, S. Koseki, N. Matsunaga, K. A. Nguyen, Shujun Su, T. L. Windus, M. Dupuis, John A. Montgomery Jr, General atomic and molecular electronic structure system (GAMESS), *Journal of Computational Chemistry*, 14 (1993) 1347–1363.
- [16] E. Polak, (1971) Computational Methods in Optimization, *Elsevier*, 111 Fifth Avenue, New York.
- [17] T. H. Dunning Jr., P. J. Hay, (1977) Modern Theoretical Chemistry, *Plenum*, New York.
- [18] E. Eliav, Elementary introduction to Molecular Mechanics and Dynamics, Jun 2013.
- [19] W. J. Hehre, (2003) A Guide to Molecular Mechanics and Quantum Chemical Calculations, Wavefunction, *Inc., Irvine*, CA.
- [20] M. S. Gordon, M. W. Schmidt, Advances in electronic structure theory: GAMESS a decade later, (2005)1167–1189.
- [21] R. G. Parr, W. Yang, Density Functional Theory, 1989.
- [22] A. Schaefer, H. Horn, R. Ahlrichs, Fully optimized contracted Gaussian-basis sets for atoms Li to Kr, *The Journal of Chemical Physics*, 97 (1992) 2571-2577.
- [23] A. Schaefer, C. Huber, R. Ahlrichs, Fully optimized contracted Gaussian-basis sets of triple zeta valence quality for atoms Li to Kr, *The Journal of Chemical Physics*, 100 (1994) 5829-5835.
- [24] J. J. W. McDouall, (2013) Computational Quantum Chemistry, Molecular Structure and Properties in Silico, *The Royal Society of Chemistry*, Thomas Graham House, Science Park, Milton Road, Cambridge.
- [25] F. Weigend, R. Ahlrichs, Balanced basis sets of split valence, triple zeta valence and quadruple zeta valence quality for H to Rn: Design and assessment of accuracy, *Physical Chemistry Chemical Physics*, 7 (2005) 3297–305.
- [26] R. Gobato, A. Gobato, D. F. G. Fedrigo, (2014) Inorganic arrangement crystal beryllium, lithium, selenium and silicon, *Universidade Estadual de Londrina* (UEL), Brazil.
- [27] R. Gobato, Benzocaína, um estudo computacional, *Master's thesis, Universidade Estadual de Londrina* (UEL), 2008.
- [28] R. Gobato, Study of the molecular geometry of Caramboxin toxin found in star flower (*Averrhoa* carambola L.), *Parana Journal of Science and Education*, 3 (2017) 1–9.
- [29] R. Gobato, A. Gobato, D. F. G. Fedrigo, Molecular electrostatic potential of the main monoterpenoids compounds found in oil Lemon Tahiti (*Citrus Latifolia* Var Tahiti), *Parana Journal of Science and Education*, 1 (2015) 1–10.
- [30] R. Gobato, D. F. G. Fedrigo, A. Gobato, Allocryptopine, Berberine, Chelerythrine, Copsitine, Dihydrosanguinarine, Protopine and Sanguinarine. Molecular geometry of the main alkaloids found in the seeds of *Argemone Mexicana* Linn, *Parana Journal of Science and Education*, 1 (2015) 7–16.
- [31] R. Gobato, A. Heidari, Infrared Spectrum and Sites of Action of Sanguinarine by Molecular Mechanics and *ab initio* Methods, *International Journal of Atmospheric and Oceanic Sciences*, 2 (2018) 1-9.
- [32] R. Gobato, D. F. G. Fedrigo, A. Gobato, Molecular geometry of alkaloids present in seeds of mexican prickly poppy, *Quantitative Biology*, (2015), arXiv:1507.
- [33] R. Gobato, A. Gobato, D. F. G. Fedrigo, Study of the molecular electrostatic potential of D-Pinitol an active hypoglycemic principle found in Spring flower Three Marys (*Bougainvillea species*) in the Mm+ method, Matter and energy in a non-relativistic approach amongst the mustard seed and the faith, A metaphysical conclusion, *Parana Journal of Science and Education*, 2 (2016) 1–9.
- [34] R. Gobato, D. F. G. Fedrigo, A. Gobato, Avro: key component of Lockheed X-35, Matter and energy in a non-relativistic approach amongst the mustard seed and the faith, A metaphysical conclusion, *Parana Journal of Science and Education*, 1(2015) 1–6.
- [35] R. Gobato, D. F. G. Fedrigo, A. Gobato, LOT-G3: Plasma Lamp, Ozonator and CW Transmitter, *Ciencia e Natura*, 38 (2016).
- [36] R. Gobato, Matter and energy in a non-relativistic approach amongst the mustard seed and the "faith". A metaphysical conclusion, *Parana Journal of Science and Education*, 2 (2016) 1–14.

- [37] R. Gobato, A. Gobato, D. F. G. Fedrigo, Harnessing the energy of ocean surface waves by Pelamis System, *Parana Journal of Science and Education*, 2 (2016) 1–15.
- [38] R. Gobato, A. Gobato, D. F. G. Fedrigo, Mathematics for input space probes in the atmosphere of Gliese 581d, *Parana Journal of Science and Education*, 2 (2016) 6–13.
- [39] R. Gobato, A. Gobato, D. F. G. Fedrigo, Study of tornadoes that have reached the state of Parana, *Parana Journal of Science and Education*, 2 (2016) 1–27.
- [40] R. Gobato, M. Simões F, Alternative Method of RGB Channel Spectroscopy Using a CCD Reader, *Ciencia e Natura*, 39 (2017).
- [41] R. Gobato, A. Heidari, Calculations Using Quantum Chemistry for Inorganic Molecule Simulation BeLi<sub>2</sub>SeSi, *Science Journal of Analytical Chemistry*, 5 (2017) 76–85.
- [42] M. R. R. Gobato, R. Gobato, A. Heidari, Planting of Jaboticaba Trees for Landscape Repair of Degraded Area, *Landscape Architecture and Regional Planning*, 3 (2018) 1–9.
- [43] R. Gobato, "The Liotropic Indicatrix", 2012, 114 p. Thesis (Doctorate in Pysics). *Universidade Estadual de Londrina*, Londrina, 2012.
- [44] R. Gobato, A. Heidari, Calculations Using Quantum Chemistry for Inorganic Molecule Simulation BeLi<sub>2</sub>SeSi, *Science Journal of Analytical Chemistry*, 5 (2017) 76–85.
- [45] M. R. R Gobato, R. Gobato, A. Heidari, Planting of Jaboticaba Trees for Landscape Repair of Degraded Area, *Landscape Architecture and Regional Planning*, 3 (2018) 1–9.
- [46] R. Gobato, A. Heidari, Infrared Spectrum and Sites of Action of Sanguinarine by Molecular Mechanics and *ab initio* Methods, *International Journal of Atmospheric and Oceanic Sciences*, 2 (2018) 1–9.
- [47] R. Gobato, A. Heidari, Molecular Mechanics and Quantum Chemical Study on Sites of Action of Sanguinarine Using Vibrational Spectroscopy Based on Molecular Mechanics and Quantum Chemical Calculations, *Malaysian Journal of Chemistry*, 20 (2018) 1–23.
- [48] A. Heidari, R. Gobato, A Novel Approach to Reduce Toxicities and to Improve Bioavailabilities of DNA/RNA of Human Cancer Cells–Containing Cocaine (Coke), Lysergide (Lysergic Acid Diethyl Amide or LSD),  $\Delta^9$ –Tetrahydrocannabinol (THC) [(–)–trans– $\Delta^9$ –Tetrahydrocannabinol], Theobromine (Xantheose), Caffeine, Aspartame (APM) (NutraSweet) and Zidovudine (ZDV) [Azidothymidine (AZT)] as Anti–Cancer Nano Drugs by Coassembly of Dual Anti–Cancer Nano Drugs to Inhibit DNA/RNA of Human Cancer Cells Drug Resistance, *Parana Journal of Science and Education*, 4 (2018) 1–17.
- [49] A. Heidari, R. Gobato, Ultraviolet Photoelectron Spectroscopy (UPS) and Ultraviolet–Visible (UV–Vis) Spectroscopy Comparative Study on Malignant and Benign Human Cancer Cells and Tissues with the Passage of Time under Synchrotron Radiation, *Parana Journal of Science and Education*, 4 (2018) 18–33.
- [50] R. Gobato, A. Heidari, Using the Quantum Chemistry for Genesis of a Nano Biomembrane with a Combination of the Elements Be, Li, Se, Si, C and H, *Journal of Nanomedicine Research*, 7 (2018) 241–252.
- [51] R. Gobato, A. Gobato, D. F.rancine, G. Fedrigo, Inorganic arrangement crystal beryllium, lithium, selenium and silicon, *Universidade Estadual de Londrina* (UEL), Brazil, 2014.
- [52] R, Gobato, Study of the molecular geometry of Caramboxin toxin found in star flower (*Averrhoa carambola* L.), *Parana Journal of Science and Education*, 3 (2017) 1–9.
- [53] R. Gobato, A. Gobato, D. F. G. Fedrigo, Molecular electrostatic potential of the main monoterpenoids compounds found in oil Lemon Tahiti (*Citrus Latifolia* Var Tahiti), *Parana Journal of Science and Education*, 1 (2015) 1–10.
- [54] R. Gobato, D. F. G. Fedrigo, A. Gobato, Allocryptopine, Berberine, Chelerythrine, Copsitine, Dihydrosanguinarine, Protopine and Sanguinarine, Molecular geometry of the main alkaloids found in the seeds of Argemone Mexicana Linn, *Parana Journal of Science and Education*, 1 (2015) 7–16.
- [55] R. Gobato, A. Heidari, Infrared Spectrum and Sites of Action of Sanguinarine by Molecular Mechanics and *ab initio* Methods, *International Journal of Atmospheric and Oceanic Sciences*, 2 (2018) 1–9.
- [56] R. Gobato, D. F. G. Fedrigo, A. Gobato, Molecular geometry of alkaloids present in seeds of mexican prickly poppy, *Quantitative Biology*, (2015) 12.

- [57] R. Gobato, A. Gobato, D. F. G. Fedrigo, Study of the molecular electrostatic potential of D-Pinitol an active hypoglycemic principle found in Spring flower Three Marys (*Bougainvillea species*) in the Mm+ method, *Parana Journal of Science and Education*, 2 (2016) 1–9.
- [58] R. Gobato, D. F. G. Fedrigo, A. Gobato, Avro: key component of Lockheed X–35, *Parana Journal of Science and Education*, 1 (2015) 1–6.
- [59] S. K. Agarwal, S. Roy, P. Pramanick, P. Mitra, R. Gobato, A. Mitra, Marsilea uadrifolia: A floral species with unique medicinal properties, *Parana Journal of Science and Education*, 4 (2018) 15–20.
- [60] A. Mitra, S. Zaman, R. Gobato, Indian Sundarban Mangroves: A potential Carbon Scrubbing System, *Parana Journal of Science and Education*, 4 (2018) 7–29.
- [61] O. Yarman, R. Gobato, T. Yarman, M. Arik, A new Physical constant from the ratio of the reciprocal of the "Rydberg constant" to the Planck length, *Parana Journal of Science and Education*, 4 (2018) 42–51.
- [62] R. Gobato, M. Simões, Alternative Method of Spectroscopy of Alkali Metal RGB, *Modern Chemistry*, 5 (2017) 70–74.
- [63] D. F. G. Fedrigo, R. Gobato, A. Gobato, Avrocar: a real flying saucer, *Cornell University Library*, 24 Jul 2015. arXiv:1507.06916v1 [physics.pop-ph].
- [64] M. Simões, A. J. Palangana, R. Gobato, O. R. Santos, Micellar shape anisotropy and optical indicatrix in reentrant isotropic—nematic phase transitions, *The Journal of Chemical Physics*, 137 (2012) 204905.
- [65] Creative Commons, (CC BY 4.0), <a href="https://creativecommons.org/licenses/by/4.0/">https://creativecommons.org/licenses/by/4.0/</a>. "List of Intel Core i3 microprocessors, Access in: August 30, 2018.
- [66] \_\_\_\_\_\_ "Ivy Bridge", https://pt.wikipedia.org/wiki/Ivy\_Bridge, Access in: August 31, 2018.
- [67] R. Dennington, T. Keith, J. Millam, *Gaussview*, Version 5, 2009.
- [68] The Cambridge Crystallographic Data Centre (CCDC), "Mercury crystal structure visualisation, exploration and analysis made easy", May 2012. Mercury 3.1 Development (Build RC5). The *Cambridge Crystallographic Data Centre*.
- [69] Avogadro: an open-source molecular builder and visualization tool. Version 1.1.1. <a href="http://avogadro.cc/">http://avogadro.cc/</a>
- [70] M. D. Hanwell, D. E. Curtis, D. C. Lonie, T. Vandermeersch, E. Zurek, G. R. Hutchison, Avogadro: An advanced semantic chemical editor, visualization, and analysis platform, *Journal of Cheminformatics*, *4* (2012).
- [71] Creative Commons, (CC BY 4.0), <a href="https://creativecommons.org/licenses/by/4.0/">https://creativecommons.org/licenses/by/4.0/</a>. "Ubuntu (operating system)", <a href="https://en.wikipedia.org/wiki/Ubuntu">https://en.wikipedia.org/wiki/Ubuntu</a> (operating system), Access in: August 31, 2018.
- [72] OriginLab®2018 Evaluation Licence, Graphing & Analysis, © OriginLab Corporation.
- [73] A. Heidari, C. Brown, Study of Composition and Morphology of Cadmium Oxide (CdO) Nanoparticles for Eliminating Cancer Cells, *Journal of Nanomedicine Research*, 2 (2015) 20.
- [74] A. Heidari, C. Brown, Study of Surface Morphological, Phytochemical and Structural Characteristics of Rhodium (III) Oxide (Rh<sub>2</sub>O<sub>3</sub>) Nanoparticles, *International Journal of Pharmacology, Phytochemistry and Ethnomedicine*, 1 (2015) 15–19.
- [75] A. Heidari, An Experimental Biospectroscopic Study on Seminal Plasma in Determination of Semen Quality for Evaluation of Male Infertility, *The International Journal of Advanced Manufacturing Technology*, 7 (2016) e007.
- [76] A. Heidari, Extraction and Preconcentration of N–Tolyl–Sulfonyl–Phosphoramid–Saeure–Dichlorid as an Anti–Cancer Drug from Plants: A Pharmacognosy Study, *Journal of Pharmacognosy and Natural Products*, 2 (2016) e103.
- [77] A. Heidari, A Thermodynamic Study on Hydration and Dehydration of DNA and RNA–Amphiphile Complexes, *Journal of Bioengineering and Biomedical Science*, 6 (2016).
- [78] A. Heidari, Computational Studies on Molecular Structures and Carbonyl and Ketene Groups' Effects of Singlet and Triplet Energies of Azidoketene O=C=CH-NNN and Isocyanatoketene O=C=CH-N=C=O, *Journal of Computational and Applied Mathematics*, 5 (2016) e142.

- [79] A. Heidari, Study of Irradiations to Enhance the Induces the Dissociation of Hydrogen Bonds between Peptide Chains and Transition from Helix Structure to Random Coil Structure Using ATR-FTIR, Raman and 1HNMR Spectroscopies, *Journal of Biomolecular Research and Therapeutics*, 5 (2016) e146.
- [80] A. Heidari, Future Prospects of Point Fluorescence Spectroscopy, Fluorescence Imaging and Fluorescence Endoscopy in Photodynamic Therapy (PDT) for Cancer Cells, *Journal of Bioanalysis & Biomedicine*, 8 (2016) e135.
- [81] A. Heidari, A Bio–Spectroscopic Study of DNA Density and Color Role as Determining Factor for Absorbed Irradiation in Cancer Cells, *Advance in Cancer Prevention*, 1 (2016) e102.
- [82] A. Heidari, Manufacturing Process of Solar Cells Using Cadmium Oxide (CdO) and Rhodium (III) Oxide (Rh<sub>2</sub>O<sub>3</sub>) Nanoparticles, *Journal of Biotechnology and Biomaterials*, 6 (2016) e125.
- [83] A. Heidari, A Novel Experimental and Computational Approach to Photobiosimulation of Telomeric DNA/RNA: A Biospectroscopic and Photobiological Study, *Journal of Research and Development*, 4 (2016) 144.
- [84] A. Heidari, Biochemical and Pharmacodynamical Study of Microporous Molecularly Imprinted Polymer Selective for Vancomycin, Teicoplanin, Oritavancin, Telavancin and Dalbavancin Binding, *Biochemistry and Physiology*, 5 (2016) e146.
- [85] A. Heidari, Anti–Cancer Effect of UV Irradiation at Presence of Cadmium Oxide (CdO) Nanoparticles on DNA of Cancer Cells: A Photodynamic Therapy Study, *Archives in Cancer Research*, 4 (2016) 14.
- [86] A. Heidari, Biospectroscopic Study on Multi-Component Reactions (MCRs) in Two A-Type and B-Type Conformations of Nucleic Acids to Determine Ligand Binding Modes, Binding Constant and Stability of Nucleic Acids in Cadmium Oxide (CdO) Nanoparticles-Nucleic Acids Complexes as Anti-Cancer Drugs, *Archives in Cancer Research*, 4 (2016).
- [87] A. Heidari, Simulation of Temperature Distribution of DNA/RNA of Human Cancer Cells Using Time-Dependent Bio-Heat Equation and Nd: YAG Lasers, *Archives in Cancer Research*, 4 (2016).
- [88] A. Heidari, Quantitative Structure–Activity Relationship (QSAR) Approximation for Cadmium Oxide (CdO) and Rhodium (III) Oxide (Rh<sub>2</sub>O<sub>3</sub>) Nanoparticles as Anti–Cancer Drugs for the Catalytic Formation of Proviral DNA from Viral RNA Using Multiple Linear and Non–Linear Correlation Approach, *Annals of Clinical and Laboratory Research*, 4 (2016).
- [89] A. Heidari, Biomedical Study of Cancer Cells DNA Therapy Using Laser Irradiations at Presence of Intelligent Nanoparticles, *Journal of Biomedical Science*, 5 (2016) 18.
- [90] A. Heidari, Measurement the Amount of Vitamin D<sub>2</sub> (Ergocalciferol), Vitamin D<sub>3</sub> (Cholecalciferol) and Absorbable Calcium (Ca<sup>2+</sup>), Iron (II) (Fe<sup>2+</sup>), Magnesium (Mg<sup>2+</sup>), Phosphate (PO<sup>4-</sup>) and Zinc (Zn<sup>2+</sup>) in Apricot Using High-Performance Liquid Chromatography (HPLC) and Spectroscopic Techniques, *Journal of Biometrics and Biostatistics*, 7 (2016) 19.
- [91] A. Heidari, Spectroscopy and Quantum Mechanics of the Helium Dimer (He<sup>2+</sup>), Neon Dimer (Ne<sup>2+</sup>), Argon Dimer (Ar<sup>2+</sup>), Krypton Dimer (Kr<sup>2+</sup>), Xenon Dimer (Xe<sup>2+</sup>), Radon Dimer(Rn<sup>2+</sup>) and Ununoctium Dimer (Uuo<sup>2+</sup>) Molecular Cations, *Journal of Chemical Sciences*, 7 (2016) e112.
- [92] A. Heidari, Human Toxicity Photodynamic Therapy Studies on DNA/RNA Complexes as a Promising New Sensitizer for the Treatment of Malignant Tumors Using Bio-Spectroscopic Techniques, *Journal of Drug Metabolism and Toxicology*, 7 (2016) e129.
- [93] A. Heidari, Novel and Stable Modifications of Intelligent Cadmium Oxide (CdO) Nanoparticles as Anti–Cancer Drug in Formation of Nucleic Acids Complexes for Human Cancer Cells' Treatment, *Biochemistry and Pharmacology (Los Angel)*, 5(2016) 207.
- [94] A. Heidari, A Combined Computational and QM/MM Molecular Dynamics Study on Boron Nitride Nanotubes (BNNTs), Amorphous Boron Nitride Nanotubes (a–BNNTs) and Hexagonal Boron Nitride Nanotubes (h–BNNTs) as Hydrogen Storage, *Structural Chemistry & Crystallography Communication*, 2 (2016).

- [95] A. Heidari, Pharmaceutical and Analytical Chemistry Study of Cadmium Oxide (CdO) Nanoparticles Synthesis Methods and Properties as Anti–Cancer Drug and its Effect on Human Cancer Cells, *Pharmaceutical Analytical Chemistry: Open Access*, 2 (2016) 113.
- [96] A. Heidari, A Chemotherapeutic and Bio spectroscopic Investigation of the Interaction of Double–Standard DNA/RNA–Binding Molecules with Cadmium Oxide (CdO) and Rhodium (III) Oxide (Rh2O3) Nanoparticles as Anti–Cancer Drugs for Cancer Cells' Treatment, *Chemotherapy: Open Access*, 5(2016) e129.
- [97] A. Heidari, Pharmacokinetics and Experimental Therapeutic Study of DNA and Other Biomolecules Using Lasers: Advantages and Applications, *Journal of Pharmacology and Experimental Therapeutics*, 1(2016) e005.
- [98] A. Heidari, Determination of Ratio and Stability Constant of DNA/RNA in Human Cancer Cells and Cadmium Oxide (CdO) Nanoparticles Complexes Using Analytical Electrochemical and Spectroscopic Techniques, *Insights in Analytical Electrochemistry*, 2 (2016).
- [99] A. Heidari, Discriminate between Antibacterial and Non–Antibacterial Drugs Artificial Neutral Networks of a Multilayer Perceptron (MLP) Type Using a Set of Topological Descriptors, *Journal of Heavy Metal Toxicity and Diseases*, 1(2016).
- [100] A. Heidari, Combined Theoretical and Computational Study of the Belousov–Zhabotinsky Chaotic Reaction and Curtius Rearrangement for Synthesis of Mechlorethamine, Cisplatin, Streptozotocin, Cyclophosphamide, Melphalan, Busulphan and BCNU as Anti–Cancer Drugs, *Insights in Medical Physics*, 1 (2016).
- [101] A. Heidari, A Translational Biomedical Approach to Structural Arrangement of Amino Acids' Complexes: A Combined Theoretical and Computational Study, Biomedical translation, 7 (2016).
- [102] A. Heidari, *Ab Initio* and Density Functional Theory (DFT) Studies of Dynamic NMR Shielding Tensors and Vibrational Frequencies of DNA/RNA and Cadmium Oxide (CdO) Nanoparticles Complexes in Human Cancer Cells, *Journal of Nanomedicine and Biotherapeutic Discovery*, 6 (2016) e144.
- [103] A. Heidari, Molecular Dynamics and Monte–Carlo Simulations for Replacement Sugars in Insulin Resistance, Obesity, LDL Cholesterol, Triglycerides, Metabolic Syndrome, Type 2 Diabetes and Cardiovascular Disease: A Glycobiological Study, Journal of Glycobiology, 5 (2016) e111.
- [104] A. Heidari, Synthesis and Study of 5–[(Phenylsulfonyl)Amino]–1,3,4–Thiadiazole–2–Sulfonamide as Potential Anti–Pertussis Drug Using Chromatography and Spectroscopy Techniques, *Translational Medicine (Sunnyvale)*, 6 (2016) e138.
- [105] A. Heidari, Nitrogen, Oxygen, Phosphorus and Sulphur Heterocyclic Anti-Cancer Nano Drugs Separation in the Supercritical Fluid of Ozone (O3) Using Soave-Redlich-Kwong (SRK) and Pang-Robinson (PR) Equations, *Electronic Journal of Biology*, 12 (2016).
- [106] A. Heidari, An Analytical and Computational Infrared Spectroscopic Review of Vibrational Modes in Nucleic Acids, *Austin Journal of Analytical and Pharmaceutical Chemistry*, 3 (2016) 1058.
- [107] A. Heidari, C. Brown, Phase, Composition and Morphology Study and Analysis of Os-Pd/HfC Nanocomposites, *Nano Research and Applications*, 2 (2016).
- [108] A. Heidari, C. Brown, Vibrational Spectroscopic Study of Intensities and Shifts of Symmetric Vibration Modes of Ozone Diluted by Cumene, *International Journal of Advanced Chemistry*, 4 (2016) 5–9.
- [109] A. Heidari, Study of the Role of Anti–Cancer Molecules with Different Sizes for Decreasing Corresponding Bulk Tumor Multiple Organs or Tissues, *Archives of Cancer Research*, 4 (2016) 38.
- [110] A. Heidari, Genomics and Proteomics Studies of Zolpidem, Necopidem, Alpidem, Saripidem, Miroprofen, Zolimidine, Olprinone and Abafungin as Anti–Tumor, Peptide Antibiotics, Antiviral and Central Nervous System (CNS) Drugs, *Journal of Data Mining in Genomics and Proteomics*, 7 (2016) e125.
- [111] A. Heidari, Pharmacogenomics and Pharmacoproteomics Studies of Phosphodiesterase–5 (PDE5) Inhibitors and Paclitaxel Albumin–Stabilized Nanoparticles as Sandwiched Anti–Cancer Nano Drugs between Two DNA/RNA Molecules of Human Cancer Cells, *Journal of Pharmacogenomics and Pharmacoproteomics*, 7 (2016) e153.

- [112] A. Heidari, Biotranslational Medical and Biospectroscopic Studies of Cadmium Oxide (CdO) Nanoparticles–DNA/RNA Straight and Cycle Chain Complexes as Potent Anti-Viral, Anti-Tumor and Anti-Microbial Drugs: A Clinical Approach, *Translational Biomedicine Journal*, 7 (2016) 41.
- [113] A. Heidari, A Comparative Study on Simultaneous Determination and Separation of Adsorbed Cadmium Oxide (CdO) Nanoparticles on DNA/RNA of Human Cancer Cells Using Biospectroscopic Techniques and Dielectrophoresis (DEP) Method, *Archives of Cancer Research*, 4 (2016) 42.
- [114] A. Heidari, Cheminformatics and System Chemistry of Cisplatin, Carboplatin, Nedaplatin, Oxaliplatin, Heptaplatin and Lobaplatin as Anti–Cancer Nano Drugs: A Combined Computational and Experimental Study, *International Journal of Data Mining and Bioinformatics*, 1 (2016) 43.
- [115] A. Heidari, Linear and Non-Linear Quantitative Structure-Anti-Cancer-Activity Relationship (QSACAR) Study of Hydrous Ruthenium (IV) Oxide (RuO2) Nanoparticles as Non-Nucleoside Reverse Transcriptase Inhibitors (NNRTIs) and Anti-Cancer Nano Drugs, *Journal of Integrative Oncology*, 5 (2016) e110.
- [116] A. Heidari, Synthesis, Characterization and Biospectroscopic Studies of Cadmium Oxide (CdO) Nanoparticles–Nucleic Acids Complexes Absence of Soluble Polymer as a Protective Agent Using Nucleic Acids Condensation and Solution Reduction Method, *Journal of Nanosciences: Current Research*, 1 (2016) e101.
- [117] A. Heidari, Coplanarity and Collinearity of 4'-Dinonyl-2,2'-Bithiazole in One Domain of Bleomycin and Pingyangmycin to be Responsible for Binding of Cadmium Oxide (CdO) Nanoparticles to DNA/RNA Bidentate Ligands as Anti-Tumor Nano Drug, *International Journal of Drug Development and Research*, 8 (2016) 007-008.
- [118] A. Heidari, A Pharmacovigilance Study on Linear and Non–Linear Quantitative Structure (Chromatographic) Retention Relationships (QSRR) Models for the Prediction of Retention Time of Anti–Cancer Nano Drugs under Synchrotron Radiations, *Journal of Pharmacovigilance*, 4 (2016) e161.
- [119] A. Heidari, Nanotechnology in Preparation of Semipermeable Polymers, *Journal of Advanced Chemical Engineering*, 6 (2016) 157.
- [120] A. Heidari, A Gastrointestinal Study on Linear and Non-Linear Quantitative Structure (Chromatographic) Retention Relationships (QSRR) Models for Analysis 5-Aminosalicylates Nano Particles as Digestive System Nano Drugs under Synchrotron Radiations, *Journal of Gastrointestinal and Digestive System*, 6 (2016) e119.
- [121] A. Heidari, DNA/RNA Fragmentation and Cytolysis in Human Cancer Cells Treated with Diphthamide Nano Particles Derivatives, *Biomedical Data Mining*, 5 (2016) e102.
- [122] A. Heidari, A Successful Strategy for the Prediction of Solubility in the Construction of Quantitative Structure–Activity Relationship (QSAR) and Quantitative Structure–Property Relationship (QSPR) under Synchrotron Radiations Using Genetic Function Approximation (GFA) Algorithm, *Journal of Molecular Microbiology and Biotechnology*, 1 (2016).
- [123] A. Heidari, Computational Study on Molecular Structures of C<sub>20</sub>, C<sub>60</sub>, C<sub>240</sub>, C<sub>540</sub>, C<sub>960</sub>, C<sub>2160</sub> and C<sub>3840</sub> Fullerene Nano Molecules under Synchrotron Radiations Using Fuzzy Logic, *Journal of Material Sciences and Engineering*, 5 (2016).
- [124] A. Heidari, Graph Theoretical Analysis of Zigzag Polyhexamethylene Biguanide, Polyhexamethylene Adipamide, Polyhexamethylene Biguanide Gauze and Polyhexamethylene Biguanide Hydrochloride (PHMB) Boron Nitride Nanotubes (BNNTs), Amorphous Boron Nitride Nanotubes (a–BNNTs) and Hexagonal Boron Nitride Nanotubes (h–BNNTs), Journal of Applied and Computational Mathematics, 5 (2016) e143.
- [125] A. Heidari, The Impact of High Resolution Imaging on Diagnosis, *International Journal of Clinical & Medical Imaging*, 3 (2016) 1000e101.
- [126] A. Heidari, A Comparative Study of Conformational Behavior of Isotretinoin (13–Cis Retinoic Acid) and Tretinoin (All–Trans Retinoic Acid (ATRA)) Nano Particles as Anti–Cancer Nano Drugs under Synchrotron Radiations Using Hartree–Fock (HF) and Density Functional Theory (DFT) Methods, *Insights in Biomedicine*, 1 (2016).

- [127] A. Heidari, Advances in Logic, Operations and Computational Mathematics, *Journal of Applied and Computational Mathematics*, 5 (2016).
- [128] A. Heidari, Mathematical Equations in Predicting Physical Behavior, *Journal of Applied and Computational Mathematics*, 5 (2016).
- [129] A. Heidari, Chemotherapy a Last Resort for Cancer Treatment, *Chemotherapy: Open Access journals*, 5 (2016). (Page no Not given)
- [130] A. Heidari, Separation and Pre–Concentration of Metal Cations–DNA/RNA Chelates Using Molecular Beam Mass Spectrometry with Tunable Vacuum Ultraviolet (VUV) Synchrotron Radiation and Various Analytical Methods, *Mass Spectrometry and Purification Techniques*, 2 (2016) e101.
- [131] A. Heidari, Yoctosecond Quantitative Structure–Activity Relationship (QSAR) and Quantitative Structure–Property Relationship (QSPR) under Synchrotron Radiations Studies for Prediction of Solubility of Anti–Cancer Nano Drugs in Aqueous Solutions Using Genetic Function Approximation (GFA) Algorithm, Insight Pharmacy Research, 1(2016).
- [132] A. Heidari, Cancer Risk Prediction and Assessment in Human Cells under Synchrotron Radiations Using Quantitative Structure Activity Relationship (QSAR) and Quantitative Structure Properties Relationship (QSPR) Studies, *International Journal of Clinical and Medical Images*, 10 (2016).
- [133] A. Heidari, A Novel Approach to Biology, *Electronic Journal of Biology*, 12 (2016).
- [134] A. Heidari, Innovative Biomedical Equipment's for Diagnosis and Treatment, *Journal of Bioengineering and Biomedical Science*, 6 (2016).
- [135] A. Heidari, Integrating Precision Cancer Medicine into Healthcare, Medicare Reimbursement Changes and the Practice of Oncology: Trends in Oncology Medicine and Practices, *Journal of Oncology Medicine and Practice*, 1 (2016).
- [136] A. Heidari, Promoting Convergence in Biomedical and Biomaterials Sciences and Silk Proteins for Biomedical and Biomaterials Applications: An Introduction to Materials in Medicine and Bioengineering Perspectives, *Journal of Bioengineering and Biomedical Science*, 6 (2016).
- [137] A. Heidari, X-Ray Fluorescence and X-Ray Diffraction Analysis on Discrete Element Modeling of Nano Powder Metallurgy Processes in Optimal Container Design, *Journal of Powder Metallurgy and Mining*, 6 (2017).
- [138] A. Heidari, Biomolecular Spectroscopy and Dynamics of Nano-Sized Molecules and Clusters as Cross-Linking-Induced Anti-Cancer and Immune-Oncology Nano Drugs Delivery in DNA/RNA of Human Cancer Cells' Membranes under Synchrotron Radiations: A Payload-Based Perspective, *Archives in Chemical Research*, 1(2017).
- [139] A. Heidari, Deficiencies in Repair of Double–Standard DNA/RNA–Binding Molecules Identified in Many Types of Solid and Liquid Tumors Oncology in Human Body for Advancing Cancer Immunotherapy Using Computer Simulations and Data Analysis: Number of Mutations in a Synchronous Tumor Varies by Age and Type of Synchronous Cancer, *Journal of Applied Bioinformatics and Computational Biology*, 6 (2017).
- [140] A. Heidari, Electronic Coupling among the Five Nanomolecules Shuts Down Quantum Tunneling in the Presence and Absence of an Applied Magnetic Field for Indication of the Dimer or other Provide Different Influences on the Magnetic Behavior of Single Molecular Magnets (SMMs) as Qubits for Quantum Computing, *Global Journal of Research and Review*, 4 (2017) 69.
- [141] A. Heidari, Polymorphism in Nano–Sized Graphene Ligand–Induced Transformation of  $Au_{38}$ – $xAg_x/xCu_x(SPh-tBu)_{24}$  to  $Au_{36}$ – $xAg_x/xCu_x(SPh-tBu)_{24}$  (x = 1-12) Nanomolecules for Synthesis of  $Au_{144}$ – $xAg_x/xCu_x[(SR)_{60}, (SC_4)_{60}, (SC_6)_{60}, (SC_{12})_{60}, (PET)_{60}, (p-MBA)_{60}, (F)_{60}, (Cl)_{60}, (Br)_{60}, (I)_{60}, (At)_{60}, (Uus)_{60}$  and  $(SC_6H_{13})_{60}$ ] Nano Clusters as Anti–Cancer Nano Drugs, *Journal of Nanomaterials and Molecular Nanotechnology*, 6 (2017).
- [142] A. Heidari, Biomedical Resource Oncology and Data Mining to Enable Resource Discovery in Medical, Medicinal, Clinical, Pharmaceutical, Chemical and Translational Research and Their Applications in Cancer Research, *International Journal of Biomedical Data Mining*, 6 (2017) e103.

- [143] A. Heidari, Study of Synthesis, Pharmacokinetics, Pharmacodynamics, Dosing, Stability, Safety and Efficacy of Olympiadane Nanomolecules as Agent for Cancer Enzymotherapy, Immunotherapy, Chemotherapy, Radiotherapy, Hormone Therapy and Targeted Therapy under Synchrotorn Radiation, *Journal of Developing Drugs*, 6 (2017) e154.
- [144] A. Heidari, A Novel Approach to Future Horizon of Top Seven Biomedical Research Topics to Watch in 2017: Alzheimer's, Ebola, Hypersomnia, Human Immunodeficiency Virus (HIV), Tuberculosis (TB), Microbiome/Antibiotic Resistance and Endovascular Stroke, *Journal of Bioengineering and Biomedical Science*, 7 (2017) e127.
- [145] A. Heidari, Opinion on Computational Fluid Dynamics (CFD) Technique, *Fluid Mechanics: Open Access*, 4 (2017) 157.
- A. Heidari, Concurrent Diagnosis of Oncology Influence Outcomes in Emergency General Surgery for Colorectal Cancer and Multiple Sclerosis (MS) Treatment Using Magnetic Resonance Imaging (MRI) and Au<sub>329</sub>(SR)<sub>84</sub>, Au<sub>329</sub>–xAg<sub>x</sub>(SR)<sub>84</sub>, Au<sub>144</sub>(SR)<sub>60</sub>, Au<sub>68</sub>(SR)<sub>36</sub>, Au<sub>30</sub>(SR)<sub>18</sub>, Au<sub>102</sub>(SPh)<sub>44</sub>, Au<sub>38</sub>(SPh)<sub>24</sub>, Au<sub>38</sub>(SC<sub>2</sub>H<sub>4</sub>Ph)<sub>24</sub>, Au<sub>21</sub>S(SAdm)<sub>15</sub>, Au<sub>36</sub>(pMBA)<sub>24</sub> and Au<sub>25</sub>(pMBA)<sub>18</sub> Nano Clusters, *Journal of Surgery and Emergency Medicine*, 1 (2017) 21.
- [147] A. Heidari, Developmental Cell Biology in Adult Stem Cells Death and Autophagy to Trigger a Preventive Allergic Reaction to Common Airborne Allergens under Synchrotron Radiation Using Nanotechnology for Therapeutic Goals in Particular Allergy Shots (Immunotherapy), *Cell Biology: Research & Therapy*, 6 (2017).
- [148] A. Heidari, Changing Metal Powder Characteristics for Elimination of the Heavy Metals Toxicity and Diseases in Disruption of Extracellular Matrix (ECM) Proteins Adjustment in Cancer Metastases Induced by Osteosarcoma, Chondrosarcoma, Carcinoid, Carcinoma, Ewing's Sarcoma, Fibrosarcoma and Secondary Hematopoietic Solid or Soft Tissue Tumors, *Journal of Powder Metallurgy and Mining*, 6 (2017) 170.
- [149] A. Heidari, Nanomedicine–Based Combination Anti–Cancer Therapy between Nucleic Acids and Anti–Cancer Nano Drugs in Covalent Nano Drugs Delivery Systems for Selective Imaging and Treatment of Human Brain Tumors Using Hyaluronic Acid, Alguronic Acid and Sodium Hyaluronate as Anti–Cancer Nano Drugs and Nucleic Acids Delivery under Synchrotron Radiation, *American Journal of Advanced Drug Delivery*, 5 (2017) 092-096.
- [150] A. Heidari, Clinical Trials of Dendritic Cell Therapies for Cancer Exposing Vulnerabilities in Human Cancer Cells' Metabolism and Metabolomics: New Discoveries, Unique Features Inform New Therapeutic Opportunities, Biotech's Bumpy Road to the Market and Elucidating the Biochemical Programs that Support Cancer Initiation and Progression, *Journal of Biological and Medical Sciences*, 1 (2017) 103.
- [151] A. Heidari, The Design Graphene–Based Nanosheets as a New Nanomaterial in Anti–Cancer Therapy and Delivery of Chemotherapeutics and Biological Nano Drugs for Liposomal Anti–Cancer Nano Drugs and Gene Delivery, *British Biomedical Bulletin*, 5 (2017) 1-3.
- [152] A. Heidari, Integrative Approach to Biological Networks for Emerging Roles of Proteomics, Genomics and Transcriptomics in the Discovery and Validation of Human Colorectal Cancer Biomarkers from DNA/RNA Sequencing Data under Synchrotron Radiation, *Transcriptomics*, 5 (2017) 1000e117.
- [153] A. Heidari, Elimination of the Heavy Metals Toxicity and Diseases in Disruption of Extracellular Matrix (ECM) Proteins and Cell Adhesion Intelligent Nanomolecules Adjustment in Cancer Metastases Using Metalloenzymes and under Synchrotron Radiation, *Letters In Health and Biological Sciences*, 2 (2017) 1-4.
- [154] A. Heidari, Treatment of Breast Cancer Brain Metastases through a Targeted Nanomolecule Drug Delivery System Based on Dopamine Functionalized Multi-Wall Carbon Nanotubes (MWCNTs) Coated with Nano Graphene Oxide (GO) and Protonated Polyaniline (PANI) in Situ During the Polymerization of Aniline Autogenic Nanoparticles for the Delivery of Anti-Cancer Nano Drugs under Synchrotron Radiation, *British Journal of Research*, 4 (2017) 1-4.

- [155] A. Heidari, Sedative, Analgesic and Ultrasound–Mediated Gastrointestinal Nano Drugs Delivery for Gastrointestinal Endoscopic Procedure, Nano Drug–Induced Gastrointestinal Disorders and Nano Drug Treatment of Gastric Acidity, Research and Reports in Gastroenterology, 1 (2017) 1-2.
- [156] A. Heidari, Synthesis, Pharmacokinetics, Pharmacodynamics, Dosing, Stability, Safety and Efficacy of Orphan Nano Drugs to Treat High Cholesterol and Related Conditions and to Prevent Cardiovascular Disease under Synchrotron Radiation, *Journal of Pharmaceutical Sciences & Emerging Drugs*, 5 (2017).
- [157] A. Heidari, Non-Linear Compact Proton Synchrotrons to Improve Human Cancer Cells and Tissues Treatments and Diagnostics through Particle Therapy Accelerators with Monochromatic Microbeams, *Journal of Cellular Immunology and Serum Biology*, 2 (2017) 1-5.
- [158] A. Heidari, Design of Targeted Metal Chelation Therapeutics Nanocapsules as Colloidal Carriers and Blood-Brain Barrier (BBB) Translocation to Targeted Deliver Anti–Cancer Nano Drugs into the Human Brain to Treat Alzheimer's Disease under Synchrotron Radiation, *Journal of Nanotechnology and Materials Science*, 4 (2017) 1-5.
- [159] R. Gobato, A. Heidari, Calculations Using Quantum Chemistry for Inorganic Molecule Simulation BeLi2SeSi, *Science Journal of Analytical Chemistry*, 5 (2017) 76–85.
- [160] A. Heidari, Different High–Resolution Simulations of Medical, Medicinal, Clinical, Pharmaceutical and Therapeutics Oncology of Human Lung Cancer Translational Anti–Cancer Nano Drugs Delivery Treatment Process under Synchrotron and X–Ray Radiations, *Journal of Medical Oncology*, 1 (2017) 1-2.
- [161] A. Heidari, A Modern Ethno medicinal Technique for Transformation, Prevention and Treatment of Human Malignant Gliomas Tumors into Human Benign Gliomas Tumors under Synchrotron Radiation, *American Journal of Ethnomedicine*, 4 (2017) 1-4.
- [162] A. Heidari, Active Targeted Nanoparticles for Anti–Cancer Nano Drugs Delivery across the Blood–Brain Barrier for Human Brain Cancer Treatment, Multiple Sclerosis (MS) and Alzheimer's Diseases Using Chemical Modifications of Anti–Cancer Nano Drugs or Drug–Nanoparticles through Zika Virus (ZIKV) Nanocarriers under Synchrotron Radiation, *Journal of Medicinal Chemistry & Toxicology*, 2 (2017) 1-5.
- [163] A. Heidari, Investigation of Medical, Medicinal, Clinical and Pharmaceutical Applications of Estradiol, Mestranol (Norlutin), Norethindrone (NET), Norethisterone Acetate (NETA), Norethisterone Enanthate (NETE) and Testosterone Nanoparticles as Biological Imaging, Cell Labeling, Anti–Microbial Agents and Anti–Cancer Nano Drugs in Nanomedicines Based Drug Delivery Systems for Anti–Cancer Targeting and Treatment, *Parana Journal of Science and Education (PJSE)*, 3 (2017) 10-19.
- [164] A. Heidari, A Comparative Computational and Experimental Study on Different Vibrational Biospectroscopy Methods, Techniques and Applications for Human Cancer Cells in Tumor Tissues Simulation, Modeling, Research, Diagnosis and Treatment, *Open Journal of Analytical and Bioanalytical Chemistry*, 1 (2017) 14-20.
- [165] A. Heidari, Combination of DNA/RNA Ligands and Linear/Non-Linear Visible-Synchrotron Radiation-Driven N-Doped Ordered Mesoporous Cadmium Oxide (CdO) Nanoparticles Photocatalysts Channels Resulted in an Interesting Synergistic Effect Enhancing Catalytic Anti-Cancer Activity, *Enzyme Engineering*, 6 (2017).
- [166] A. Heidari, Modern Approaches in Designing Ferritin, Ferritin Light Chain, Transferrin, Beta–2 Transferrin and Bacterioferritin–Based Anti–Cancer Nano Drugs Encapsulating Nanosphere as DNA–Binding Proteins from Starved Cells (DPS), *Modern Approaches in Drug Designing*, 1 (2017).
- [167] A. Heidari, Potency of Human Interferon  $\beta$ -1a and Human Interferon  $\beta$ -1b in Enzymotherapy, Immunotherapy, Chemotherapy, Radiotherapy, Hormone Therapy and Targeted Therapy of Encephalomyelitis Disseminate/Multiple Sclerosis (MS) and Hepatitis A, B, C, D, E, F and G Virus Enter and Targets Liver Cells, *Journal of Proteomics & Enzymology*, 6 (2017).
- [168] A. Heidari, Transport Therapeutic Active Targeting of Human Brain Tumors Enable Anti–Cancer Nanodrugs Delivery across the Blood–Brain Barrier (BBB) to Treat Brain Diseases Using Nanoparticles and Nanocarriers under Synchrotron Radiation, *Journal of Pharmacy and Pharmaceutics*, 4 (2017) 1-5.

- [169] A. Heidari, C. Brown, Combinatorial Therapeutic Approaches to DNA/RNA and Benzylpenicillin (Penicillin G), Fluoxetine Hydrochloride (Prozac and Sarafem), Propofol (Diprivan), Acetylsalicylic Acid (ASA) (Aspirin), Naproxen Sodium (Aleve and Naprosyn) and Dextromethamphetamine Nano capsules with Surface Conjugated DNA/RNA to Targeted Nano Drugs for Enhanced Anti–Cancer Efficacy and Targeted Cancer Therapy Using Nano Drugs Delivery Systems, *Annals of Advances in Chemistry*, 1 (2017) 61-69.
- [170] A. Heidari, High–Resolution Simulations of Human Brain Cancer Translational Nano Drugs Delivery Treatment Process under Synchrotron Radiation, *Journal of Oral Cancer and Research*, 1 (2017) 1-3.
- [171] A. Heidari, Investigation of Anti-Cancer Nano Drugs' Effects' Trend on Human Pancreas Cancer Cells and Tissues Prevention, Diagnosis and Treatment Process under Synchrotron and X-Ray Radiations with the Passage of Time Using Mathematica, *Current Trends in Analytical and Bioanlaytical Chemistry*, 1 (2017) 36-41.
- [172] A. Heidari, Pros and Cons Controversy on Molecular Imaging and Dynamics of Double–Standard DNA/RNA of Human Preserving Stem Cells–Binding Nano Molecules with Androgens/Anabolic Steroids (AAS) or Testosterone Derivatives through Tracking of Helium–4 Nucleus (Alpha Particle) Using Synchrotron Radiation, *Archives of Biotechnology and Biomedicine*, 1 (2017) 67-100.
- [173] A. Heidari, Visualizing Metabolic Changes in Probing Human Cancer Cells and Tissues Metabolism Using Vivo 

  <sup>1</sup>H or Proton NMR, <sup>13</sup>C NMR, <sup>15</sup>N NMR and <sup>31</sup>P NMR Spectroscopy and Self–Organizing Maps under Synchrotron Radiation, *SOJ Materials Science & Engineering*, 5 (2017) 1-6.
- [174] A. Heidari, Cavity Ring–Down Spectroscopy (CRDS), Circular Dichroism Spectroscopy, Cold Vapour Atomic Fluorescence Spectroscopy and Correlation Spectroscopy Comparative Study on Malignant and Benign Human Cancer Cells and Tissues with the Passage of Time under Synchrotron Radiation, *Enliven: Challenges in Cancer Detection and Therapy*, 4 (2017) 1-7.
- [175] A. Heidari, Laser Spectroscopy, Laser-Induced Breakdown Spectroscopy and Laser-Induced Plasma Spectroscopy Comparative Study on Malignant and Benign Human Cancer Cells and Tissues with the Passage of Time under Synchrotron Radiation, *International Journal of Hepatology & Gastroenterology*, 3 (2017) 79-84.
- [176] A. Heidari, Time–Resolved Spectroscopy and Time–Stretch Spectroscopy Comparative Study on Malignant and Benign Human Cancer Cells and Tissues with the Passage of Time under Synchrotron Radiation, *Enliven: Pharmacovigilance and Drug Safety*, 4 (2017) 1-6.
- [177] A. Heidari, Overview of the Role of Vitamins in Reducing Negative Effect of Decapeptyl (Triptorelin Acetate or Pamoate Salts) on Prostate Cancer Cells and Tissues in Prostate Cancer Treatment Process through Transformation of Malignant Prostate Tumors into Benign Prostate Tumors under Synchrotron Radiation, *Open Journal Analytical and Bioanalytical Chemistry*, 1 (2017) 21-26.
- [178] A. Heidari, Electron Phenomenological Spectroscopy, Electron Paramagnetic Resonance (EPR) Spectroscopy and Electron Spin Resonance (ESR) Spectroscopy Comparative Study on Malignant and Benign Human Cancer Cells and Tissues with the Passage of Time under Synchrotron Radiation, *Austin Journal of Analytical and Pharmaceutical Chemistry*, 4 (2017) 1-5.
- [179] A. Heidari, Therapeutic Nanomedicine Different High–Resolution Experimental Images and Computational Simulations for Human Brain Cancer Cells and Tissues Using Nanocarriers Deliver DNA/RNA to Brain Tumors under Synchrotron Radiation with the Passage of Time Using Mathematica and MATLAB, *Madridge Journal of Nanotechnology & Nanoscience*, 2 (2017) 77-83.
- [180] A. Heidari, A Consensus and Prospective Study on Restoring Cadmium Oxide (CdO) Nanoparticles Sensitivity in Recurrent Ovarian Cancer by Extending the Cadmium Oxide (CdO) Nanoparticles-Free Interval Using Synchrotron Radiation Therapy as Antibody-Drug Conjugate for the Treatment of Limited-Stage Small Cell Diverse Epithelial Cancers, *Clinical Cancer Research Reports*, 1 (2017).
- [181] A. Heidari, A Novel and Modern Experimental Imaging and Spectroscopy Comparative Study on Malignant and Benign Human Cancer Cells and Tissues with the Passage of Time under White Synchrotron Radiation, *Cancer Science & Research Open Access*, 4 (2017) 1-8.

- [182] A. Heidari, Different High–Resolution Simulations of Medical, Medicinal, Clinical, Pharmaceutical and Therapeutics Oncology of Human Breast Cancer Translational Nano Drugs Delivery Treatment Process under Synchrotron and X–Ray Radiations, *Journal of Oral Cancer and Research*, 1 (2017) 12–17.
- A. Heidari, Vibrational Decihertz (dHz), Centihertz (cHz), Millihertz (mHz), Microhertz (μHz), Nanohertz (nHz), Picohertz (pHz), Femtohertz (fHz), Attohertz (aHz), Zeptohertz (zHz) and Yoctohertz (yHz) Imaging and Spectroscopy Comparative Study on Malignant and Benign Human Cancer Cells and Tissues under Synchrotron Radiation, *International Journal of Biomedicine*, 7 (2017) 335-340.
- [184] A. Heidari, Force Spectroscopy and Fluorescence Spectroscopy Comparative Study on Malignant and Benign Human Cancer Cells and Tissues with the Passage of Time under Synchrotron Radiation, *EC Cancer*, 2 (2017) 239-246.
- [185] A. Heidari, Photoacoustic Spectroscopy, Photoemission Spectroscopy and Photothermal Spectroscopy Comparative Study on Malignant and Benign Human Cancer Cells and Tissues with the Passage of Time under Synchrotron Radiation, *BAOJ Cancer Research & Therapy*, 3 (2017) 45-52.
- [186] A. Heidari, J-Spectroscopy, Exchange Spectroscopy (EXSY), Nuclear Overhauser Effect Spectroscopy (NOESY) and Total Correlation Spectroscopy (TOCSY) Comparative Study on Malignant and Benign Human Cancer Cells and Tissues under Synchrotron Radiation, *EMS Engineering Science Journals*, 1 (2017) 6-13,
- [187] A. Heidari, Neutron Spin Echo Spectroscopy and Spin Noise Spectroscopy Comparative Study on Malignant and Benign Human Cancer Cells and Tissues with the Passage of Time under Synchrotron Radiation, *International Journal of Biopharmaceutical Sciences*, 1(2017) 1-5.
- [188] A. Heidari, Vibrational Decahertz (daHz), Hectohertz (hHz), Kilohertz (kHz), Megahertz (MHz), Gigahertz (GHz), Terahertz (THz), Petahertz (PHz), Exahertz (EHz), Zettahertz (ZHz) and Yottahertz (YHz) Imaging and Spectroscopy Comparative Study on Malignant and Benign Human Cancer Cells and Tissues under Synchrotron Radiation, Madridge Journal of Analytical Sciences and Instrumentation, 2 (2017) 41-46.
- [189] A. Heidari, Two-Dimensional Infrared Correlation Spectroscopy, Linear Two-Dimensional Infrared Spectroscopy and Non-Linear Two-Dimensional Infrared Spectroscopy Comparative Study on Malignant and Benign Human Cancer Cells and Tissues under Synchrotron Radiation with the Passage of Time, *Journal of Materials Science & Nanotechnology*, 6 (2018) 1-6.
- [190] A. Heidari, Fourier Transform Infrared (FTIR) Spectroscopy, Near-Infrared Spectroscopy (NIRS) and Mid-Infrared Spectroscopy (MIRS) Comparative Study on Malignant and Benign Human Cancer Cells and Tissues under Synchrotron Radiation with the Passage of Time, *International Journal of Nanotechnology & Nanomedicine*, 3 (2018) 1-6.
- [191] A. Heidari, Infrared Photo Dissociation Spectroscopy and Infrared Correlation Table Spectroscopy Comparative Study on Malignant and Benign Human Cancer Cells and Tissues under Synchrotron Radiation with the Passage of Time, *Austin Pharmacology & Pharmaceutics*, 3 (2018) 1-5.
- [192] A. Heidari, Novel and Transcendental Prevention, Diagnosis and Treatment Strategies for Investigation of Interaction among Human Blood Cancer Cells, Tissues, Tumors and Metastases with Synchrotron Radiation under Anti–Cancer Nano Drugs Delivery Efficacy Using MATLAB Modeling and Simulation, *Madridge Journal of Novel Drug Research*, 1 (2017)18-24.
- [193] A. Heidari, Comparative Study on Malignant and Benign Human Cancer Cells and Tissues with the Passage of Time under Synchrotron Radiation, *Open Access Journal of Translational Medicine & Research*, 2 (2018) 4-9.
- [194] M. R. R. Gobato, R. Gobato, A. Heidari, Planting of Jaboticaba Trees for Landscape Repair of Degraded Area, *Landscape Architecture and Regional Planning*, 3 (2018)1-9,
- [195] A. Heidari, Fluorescence Spectroscopy, Phosphorescence Spectroscopy and Luminescence Spectroscopy Comparative Study on Malignant and Benign Human Cancer Cells and Tissues under Synchrotron Radiation with the Passage of Time, *SM Journal of Clinical and Medical Imaging*, 4 (2018) 1-6.

- [196] A. Heidari, Nuclear Inelastic Scattering Spectroscopy (NISS) and Nuclear Inelastic Absorption Spectroscopy (NIAS) Comparative Study on Malignant and Benign Human Cancer Cells and Tissues under Synchrotron Radiation, *International Journal of Pharmacy and Pharmaceutical Sciences*, 2 (2018) 1-14.
- [197] A. Heidari, X–Ray Diffraction (XRD), Powder X–Ray Diffraction (PXRD) and Energy–Dispersive X–Ray Diffraction (EDXRD) Comparative Study on Malignant and Benign Human Cancer Cells and Tissues under Synchrotron Radiation, *Journal Oncology Research*, 2 (2018) 1-14.
- [198] A. Heidari, Correlation Two–Dimensional Nuclear Magnetic Resonance (NMR) (2D–NMR) (COSY) Imaging and Spectroscopy Comparative Study on Malignant and Benign Human Cancer Cells and Tissues under Synchrotron Radiation, EMS Can Sci, 1 (2018) 1.
- [199] A. Heidari, Thermal Spectroscopy, Photothermal Spectroscopy, Thermal Microspectroscopy, Photothermal Microspectroscopy, Thermal Macrospectroscopy and Photothermal Macrospectroscopy Comparative Study on Malignant and Benign Human Cancer Cells and Tissues with the Passage of Time under Synchrotron Radiation, *SM Journal of Biometrics & Biostatistics*, 3 (2018) 1-7.
- [200] A. Heidari, A Modern and Comprehensive Experimental Biospectroscopic Comparative Study on Human Common Cancers' Cells, Tissues and Tumors before and after Synchrotron Radiation Therapy, *Open Access Journal of Oncology and Medicine*, 1 (2018) 11-20.
- [201] A. Heidari, Heteronuclear Correlation Experiments such as Heteronuclear Single-Quantum Correlation Spectroscopy (HSQC), Heteronuclear Multiple-Quantum Correlation Spectroscopy (HMQC) and Heteronuclear Multiple-Bond Correlation Spectroscopy (HMBC) Comparative Study on Malignant and Benign Human Endocrinology and Thyroid Cancer Cells and Tissues under Synchrotron Radiation, *Journal Endocrinology & Thyroid Research*, 3 (2018).
- [202] A. Heidari, Nuclear Resonance Vibrational Spectroscopy (NRVS), Nuclear Inelastic Scattering Spectroscopy (NISS), Nuclear Inelastic Absorption Spectroscopy (NIAS) and Nuclear Resonant Inelastic X–Ray Scattering Spectroscopy (NRIXSS) Comparative Study on Malignant and Benign Human Cancer Cells and Tissues under Synchrotron Radiation, *International Journal of Bioorganic Chemistry & Molecular Biology (IJBCMB)*, 6 (2018) 1-5.
- [203] A. Heidari, A Novel and Modern Experimental Approach to Vibrational Circular Dichroism Spectroscopy and Video Spectroscopy Comparative Study on Malignant and Benign Human Cancer Cells and Tissues with the Passage of Time under White and Monochromatic Synchrotron Radiation, *Global Journal of Endocrinological Metabolism*, 1 (2018) 1-6.
- [204] A. Heidari, Pros and Cons Controversy on Heteronuclear Correlation Experiments such as Heteronuclear Single–Quantum Correlation Spectroscopy (HSQC), Heteronuclear Multiple–Quantum Correlation Spectroscopy (HMQC) and Heteronuclear Multiple–Bond Correlation Spectroscopy (HMBC) Comparative Study on Malignant and Benign Human Cancer Cells and Tissues under Synchrotron Radiation, *EMS Pharma Journal*, 1 (2018) 2-8.
- [205] A. Heidari, A Modern Comparative and Comprehensive Experimental Biospectroscopic Study on Different Types of Infrared Spectroscopy of Malignant and Benign Human Cancer Cells and Tissues with the Passage of Time under Synchrotron Radiation, *Journal of Analytical & Molecular Techniques*, 3 (2018)1-8.
- [206] A. Heidari, Investigation of Cancer Types Using Synchrotron Technology for Proton Beam Therapy: An Experimental Biospectroscopic Comparative Study, *European Modern Studies Journal*, 2 (2018)13–29.
- [207] A. Heidari, Saturated Spectroscopy and Unsaturated Spectroscopy Comparative Study on Malignant and Benign Human Cancer Cells and Tissues with the Passage of Time under Synchrotron Radiation, *Imaging Journal of Clinical Medical Science*, 5 (2018) 1-7.
- [208] A. Heidari, Small-Angle Neutron Scattering (SANS) and Wide-Angle X-Ray Diffraction (WAXD) Comparative Study on Malignant and Benign Human Cancer Cells and Tissues under Synchrotron Radiation, *International Journal of Bioorganic Chemistry & Molecular Biology (IJBCMB)*, 6 (2018) 1-6.
- [209] A. Heidari, Investigation of Bladder Cancer, Breast Cancer, Colorectal Cancer, Endometrial Cancer, Kidney Cancer, Leukemia, Liver, Lung Cancer, Melanoma, Non-Hodgkin Lymphoma, Pancreatic Cancer, Prostate

- Cancer, Thyroid Cancer and Non-Melanoma Skin Cancer Using Synchrotron Technology for Proton Beam Therapy: An Experimental Biospectroscopic Comparative Study, *Theranostics of Respiratory & Skin Diseases*, 1 (2018).
- [210] A. Heidari, Attenuated Total Reflectance Fourier Transform Infrared (ATR-FTIR) Spectroscopy, Micro-Attenuated Total Reflectance Fourier Transform Infrared (Micro-ATR-FTIR) Spectroscopy and Macro-Attenuated Total Reflectance Fourier Transform Infrared (Macro-ATR-FTIR) Spectroscopy Comparative Study on Malignant and Benign Human Cancer Cells and Tissues under Synchrotron Radiation with the Passage of Time, International Journal of Chemistry Papers, 2 (2018)1-12.
- [211] A. Heidari, Mössbauer Spectroscopy, Mössbauer Emission Spectroscopy and 57Fe Mössbauer Spectroscopy Comparative Study on Malignant and Benign Human Cancer Cells and Tissues under Synchrotron Radiation, *Acta Scientific Cancer Biology*, 2 (2018) 17-20.
- [212] A. Heidari, Comparative Study on Malignant and Benign Human Cancer Cells and Tissues under Synchrotron Radiation with the Passage of Time, *Organic Medicinal Chemical International Journal*, 6 (2018).
- [213] A. Heidari, Correlation Spectroscopy, Exclusive Correlation Spectroscopy and Total Correlation Spectroscopy Comparative Study on Malignant and Benign Human AIDS–Related Cancers Cells and Tissues with the Passage of Time under Synchrotron Radiation, *International Journal of Bioanalysis & Biomedicine*, 2 (2018) 1-7.
- [214] A. Heidari, Biomedical Instrumentation and Applications of Biospectroscopic Methods and Techniques in Malignant and Benign Human Cancer Cells and Tissues Studies under Synchrotron Radiation and Anti–Cancer Nano Drugs Delivery, *American Journal of Nanotechnology & Nanomedicine*, 1 (2018) 1-9.
- [215] A. Heidari, Vivo <sup>1</sup>H or Proton NMR, <sup>13</sup>C NMR, <sup>15</sup>N NMR and <sup>31</sup>P NMR Spectroscopy Comparative Study on Malignant and Benign Human Cancer Cells and Tissues under Synchrotron Radiation, *Annals of Biometry and Biostatistics*, 1 (2018) 1-7.
- [216] A. Heidari, Grazing–Incidence Small–Angle Neutron Scattering (GISANS) and Grazing–Incidence X–Ray Diffraction (GIXD) Comparative Study on Malignant and Benign Human Cancer Cells, Tissues and Tumors under Synchrotron Radiation, *Annals of Cardiovascular Surgery*, 1 (2018) 1-7.
- [217] A. Heidari, Adsorption Isotherms and Kinetics of Multi-Walled Carbon Nanotubes (MWCNTs), Boron Nitride Nanotubes (BNNTs), Amorphous Boron Nitride Nanotubes (a–BNNTs) and Hexagonal Boron Nitride Nanotubes (h–BNNTs) for Eliminating Carcinoma, Sarcoma, Lymphoma, Leukemia, Germ Cell Tumor and Blastoma Cancer Cells and Tissues, *Clinical Medical Reviews Open Access and Case Reports*, 5 (2018) 1-23.
- A. Heidari, Correlation Spectroscopy (COSY), Exclusive Correlation Spectroscopy (ECOSY), Total Correlation Spectroscopy (TOCSY), Incredible Natural-Abundance Double-Quantum Transfer Experiment (INADEQUATE), Heteronuclear Single-Quantum Correlation Spectroscopy (HSQC), Heteronuclear Multiple-Bond Correlation Spectroscopy (HMBC), Nuclear Overhauser Effect Spectroscopy (NOESY) and Rotating Frame Nuclear Overhauser Effect Spectroscopy (ROESY) Comparative Study on Malignant and Benign Human Cancer Cells and Tissues under Synchrotron Radiation, *Acta Scientific Pharmaceutical Sciences*, 2 (2018) 30-35.
- A. Heidari, Small-Angle X-Ray Scattering (SAXS), Ultra-Small Angle X-Ray Scattering (USAXS), Fluctuation X-Ray Scattering (FXS), Wide-Angle X-Ray Scattering (WAXS), Grazing-Incidence Small-Angle X-Ray Scattering (GISAXS), Grazing-Incidence Wide-Angle X-Ray Scattering (GIWAXS), Small-Angle Neutron Scattering (SANS), Grazing-Incidence Small-Angle Neutron Scattering (GISANS), X-Ray Diffraction (XRD), Powder X-Ray Diffraction (PXRD), Wide-Angle X-Ray Diffraction (WAXD), Grazing-Incidence X-Ray Diffraction (GIXD) and Energy-Dispersive X-Ray Diffraction (EDXRD) Comparative Study on Malignant and Benign Human Cancer Cells and Tissues under Synchrotron Radiation, Oncology Research and Reviews, 1 (2018) 1-10.
- [220] A. Heidari, Pump–Probe Spectroscopy and Transient Grating Spectroscopy Comparative Study on Malignant and Benign Human Cancer Cells and Tissues with the Passage of Time under Synchrotron Radiation, *Advances in Materials Science and Engineering*, 2 (2018) 1-7.

- [221] A. Heidari, Grazing-Incidence Small-Angle X-Ray Scattering (GISAXS) and Grazing-Incidence Wide-Angle X-Ray Scattering (GIWAXS) Comparative Study on Malignant and Benign Human Cancer Cells and Tissues under Synchrotron Radiation, *Insights of Pharmacology and Pharmaceutical Science*, 1 (2018) 1-8.
- [222] A. Heidari, Acoustic Spectroscopy, Acoustic Resonance Spectroscopy and Auger Spectroscopy Comparative Study on Anti–Cancer Nano Drugs Delivery in Malignant and Benign Human Cancer Cells and Tissues with the Passage of Time under Synchrotron Radiation, *Nanoscience & Technology: Open Access*, 5 (2018) 1-9.
- [223] A. Heidari, Niobium, Technetium, Ruthenium, Rhodium, Hafnium, Rhenium, Osmium and Iridium Ions Incorporation into the Nano Polymeric Matrix (NPM) by Immersion of the Nano Polymeric Modified Electrode (NPME) as Molecular Enzymes and Drug Targets for Human Cancer Cells, Tissues and Tumors Treatment under Synchrotron and Synchrocyclotron Radiations, *Nanomedicine & Nanotechnology Open Access*, 3 (2018) 1-12.
- [224] A. Heidari, Homonuclear Correlation Experiments such as Homonuclear Single-Quantum Correlation Spectroscopy (HSQC), Homonuclear Multiple-Quantum Correlation Spectroscopy (HMQC) and Homonuclear Multiple-Bond Correlation Spectroscopy (HMBC) Comparative Study on Malignant and Benign Human Cancer Cells and Tissues under Synchrotron Radiation, *Austin Journal of Proteomics, Bioinformatics & Genomics*, 5 (2018) 1.
- [225] A. Heidari, Atomic Force Microscopy Based Infrared (AFM–IR) Spectroscopy and Nuclear Resonance Vibrational Spectroscopy Comparative Study on Malignant and Benign Human Cancer Cells and Tissues under Synchrotron Radiation with the Passage of Time, *Journal of Applied Biotechnology & Bioengineering*, 5 (2018) 142-148.
- [226] A. Heidari, Time–Dependent Vibrational Spectral Analysis of Malignant and Benign Human Cancer Cells and Tissues under Synchrotron Radiation, *Open Access Journal of Cancer & Oncology*, 2 (2018)1-16.
- [227] A. Heidari, Palauamine and Olympiadane Nano Molecules Incorporation into the Nano Polymeric Matrix (NPM) by Immersion of the Nano Polymeric Modified Electrode (NPME) as Molecular Enzymes and Drug Targets for Human Cancer Cells, Tissues and Tumors Treatment under Synchrotron and Synchrocyclotron Radiations, *Archives of Organic and Inorganic Chemical Sciences*, 3 (2018) 1-9.
- [228] R. Gobato, A. Heidari, Infrared Spectrum and Sites of Action of Sanguinarine by Molecular Mechanics and *ab initio* Methods, *International Journal of Atmospheric and Oceanic Sciences*, 2 (2018) 1-9.
- [229] A. Heidari, Angelic Acid, Diabolic Acids, Draculin and Miraculin Nano Molecules Incorporation into the Nano Polymeric Matrix (NPM) by Immersion of the Nano Polymeric Modified Electrode (NPME) as Molecular Enzymes and Drug Targets for Human Cancer Cells, Tissues and Tumors Treatment Under Synchrotron and Synchrocyclotron Radiations, *Medicinal & Analytical Chemistry International Journal*, 2 (2018) 1-13.
- [230] A. Heidari, Gamma Linolenic Methyl Ester, 5-Heptadeca-5,8,11-Trienyl 1,3,4-Oxadiazole-2-Thiol, Sulphoquinovosyl Diacyl Glycerol, Ruscogenin, Nocturnoside B, Protodioscine B, Parquisoside-B, Leiocarposide, Narangenin, 7-Methoxy Hespertin, Lupeol, Rosemariquinone, Rosmanol and Rosemadiol Nano Molecules Incorporation into the Nano Polymeric Matrix (NPM) by Immersion of the Nano Polymeric Modified Electrode (NPME) as Molecular Enzymes and Drug Targets for Human Cancer Cells, Tissues and Tumors Treatment under Synchrotron and Synchrocyclotron Radiations, *International Journal of Pharmaceutica Analytica Act*a, 2 (2018) 7-14.
- A. Heidari, Fourier Transform Infrared (FTIR) Spectroscopy, Attenuated Total Reflectance Fourier Transform Infrared (ATR-FTIR) Spectroscopy, Micro-Attenuated Total Reflectance Fourier Transform Infrared (Micro-ATR-FTIR) Spectroscopy, Macro-Attenuated Total Reflectance Fourier Transform Infrared (Macro-ATR-FTIR) Spectroscopy, Two-Dimensional Infrared Correlation Spectroscopy, Linear Two-Dimensional Infrared Spectroscopy, Atomic Force Microscopy Based Infrared (AFM-IR) Spectroscopy, Infrared Photodissociation Spectroscopy, Infrared Correlation Table Spectroscopy, Near-Infrared Spectroscopy (NIRS), Mid-Infrared Spectroscopy (MIRS), Nuclear Resonance Vibrational Spectroscopy, Thermal Infrared Spectroscopy and Photothermal Infrared Spectroscopy Comparative Study on

- Malignant and Benign Human Cancer Cells and Tissues under Synchrotron Radiation with the Passage of Time, *Global Imaging Insights*, 3 (2018)1-14.
- [232] A. Heidari, Heteronuclear Single–Quantum Correlation Spectroscopy (HSQC) and Heteronuclear Multiple–Bond Correlation Spectroscopy (HMBC) Comparative Study on Malignant and Benign Human Cancer Cells, Tissues and Tumors under Synchrotron and Synchrocyclotron Radiations, *Chronicle of Medicine and Surgery*, 2 (2018) 144-156.
- [233] A. Heidari, Tetrakis [3, 5-bis (Trifluoromethyl) Phenyl] Borate (BARF)-Enhanced Precatalyst Preparation Stabilization and Initiation (EPPSI) Nano Molecules, *Medical Research and Clinical Case Reports*, 2 (2018)113-126.
- [234] A. Heidari, Sydnone, Münchnone, Montréalone, Mogone, Montelukast, Quebecol and Palau'amine-Enhanced Precatalyst Preparation Stabilization and Initiation (EPPSI) Nano Molecules, *Surgery & Case Studies: Open Access Journal*, 1 (2018).
- [235] A. Heidari, Fornacite, Orotic Acid, Rhamnetin, Sodium Ethyl Xanthate (SEX) and Spermine (Spermidine or Polyamine) Nanomolecules Incorporation into the Nanopolymeric Matrix (NPM), *International Journal of Biochemistry and Biomolecules*, 4 (2018)1-19.
- [236] . Heidari, R. Gobato, Putrescine, Cadaverine, Spermine and Spermidine–Enhanced Precatalyst Preparation Stabilization and Initiation (EPPSI) Nano Molecules, *Parana Journal of Science and Education (PJSE)*, 4 (2018) 1-14.
- [237] A. Heidari, Cadaverine (1,5-Pentanediamine or Pentamethylenediamine), Diethyl Azodicarboxylate (DEAD or DEADCAT) and Putrescine (Tetramethylenediamine) Nano Molecules Incorporation into the Nano Polymeric Matrix (NPM) by Immersion of the Nano Polymeric Modified Electrode (NPME) as Molecular Enzymes and Drug Targets for Human Cancer Cells, Tissues and Tumors Treatment under Synchrotron and Synchrocyclotron Radiations, *Hiv and Sexual Health Open Access Open Journal*, 1 (2018) 4-11.
- [238] A. Heidari, Improving the Performance of Nano-Endofullerenes in Polyaniline Nanostructure-Based Biosensors by Covering Californium Colloidal Nanoparticles with Multi-Walled Carbon Nanotubes, *Journal of Advances in Nanomaterials*, 3(2018) 1-28.
- [239] R. Gobato, A. Heidari, Molecular Mechanics and Quantum Chemical Study on Sites of Action of Sanguinarine Using Vibrational Spectroscopy Based on Molecular Mechanics and Quantum Chemical Calculations, *Malaysian Journal of Chemistry*, 20 (2018) 1-23.
- [240] A. Heidari, Vibrational Biospectroscopic Studies on Anti–cancer Nano pharmaceuticals (Part I), *Malaysian Journal of Chemistry*, 20 (2018) 33 73.
- [241] A. Heidari, Vibrational Biospectroscopic Studies on Anti–cancer Nanopharmaceuticals (Part II), *Malaysian Journal of Chemistry*, 20 (2018) 74- 117.
- [242] A. Heidari, Uranocene ( $U(C_8H_8)_2$ ) and Bis(Cyclooctatetraene)Iron (Fe( $C_8H_8$ )<sub>2</sub> or Fe(COT)<sub>2</sub>)-Enhanced Precatalyst Preparation Stabilization and Initiation (EPPSI) Nano Molecules, *Chemistry Reports*, 1(2018) 1-16.
- [243] A. Heidari, Biomedical Systematic and Emerging Technological Study on Human Malignant and Benign Cancer Cells and Tissues Biospectroscopic Analysis under Synchrotron Radiation, *Global Imaging Insights*, 3 (2018) 1-7.
- [244] A. Heidari, Deep-Level Transient Spectroscopy and X-Ray Photoelectron Spectroscopy (XPS) Comparative Study on Malignant and Benign Human Cancer Cells and Tissues with the Passage of Time under Synchrotron Radiation, *Research & Development in Material Science*, 7(2018).
- [245] A. Heidari, C<sub>70</sub>–Carboxyfullerenes Nano Molecules Incorporation into the Nano Polymeric Matrix (NPM) by Immersion of the Nano Polymeric Modified Electrode (NPME) as Molecular Enzymes and Drug Targets for Human Cancer Cells, Tissues and Tumors Treatment under Synchrotron and Synchrocyclotron Radiations, *Global Imaging Insights*, 3 (2018) 1-7.

- [246] A. Heidari, The Effect of Temperature on Cadmium Oxide (CdO) Nanoparticles Produced by Synchrotron Radiation in the Human Cancer Cells, Tissues and Tumors, *International Journal of Advanced Chemistry*, 6 (2018) 140-156.
- A. Heidari, A Clinical and Molecular Pathology Investigation of Correlation Spectroscopy (COSY), Exclusive Correlation Spectroscopy (ECOSY), Total Correlation Spectroscopy (TOCSY), Heteronuclear Single-Quantum Correlation Spectroscopy (HSQC) and Heteronuclear Multiple-Bond Correlation Spectroscopy (HMBC) Comparative Study on Malignant and Benign Human Cancer Cells, Tissues and Tumors under Synchrotron and Synchrocyclotron Radiations Using Cyclotron versus Synchrotron, Synchrocyclotron and the Large Hadron Collider (LHC) for Delivery of Proton and Helium Ion (Charged Particle) Beams for Oncology Radiotherapy, *European Journal of Advances in Engineering and Technology*, 5 (2018) 414-426.
- [248] A. Heidari, Nano Molecules Incorporation into the Nano Polymeric Matrix (NPM) by Immersion of the Nano Polymeric Modified Electrode (NPME) as Molecular Enzymes and Drug Targets for Human Cancer Cells, Tissues and Tumors Treatment under Synchrotron and Synchrocyclotron Radiations, Journal of Oncology Research, 1 (2018) 1–20.
- [249] A. Heidari, Use of Molecular Enzymes in the Treatment of Chronic Disorders, *Cancer and Oncology: Open Access Journal*, 1 (2018) 12-15.
- [250] A. Heidari, Vibrational Bio spectroscopic Study and Chemical Structure Analysis of Unsaturated Polyamides Nanoparticles as Anti–Cancer Polymeric Nano medicines Using Synchrotron Radiation, *International Journal of Advanced Chemistry*, 6 (2018) 167-189.
- [251] A. Heidari, Adamantane, Irene, Naftazone and Pyridine–Enhanced Precatalyst Preparation Stabilization and Initiation (PEPPSI) Nano Molecules, *Madridge Journal of Novel Drug Research*, 2 (2018) 61-67.
- [252] A. Heidari, Heteronuclear Single–Quantum Correlation Spectroscopy (HSQC) and Heteronuclear Multiple–Bond Correlation Spectroscopy (HMBC) Comparative Study on Malignant and Benign Human Cancer Cells and Tissues with the Passage of Time under Synchrotron Radiation, *Madridge Journal of Novel Drug Research*, 2 (2018) 68-74.
- [253] A. Heidari, R. Gobato, Ultraviolet Photoelectron Spectroscopy (UPS) and Ultraviolet–Visible (UV–Vis) Spectroscopy Comparative Study on Malignant and Benign Human Cancer Cells and Tissues with the Passage of Time under Synchrotron Radiation, *Parana Journal of Science and Education (PJSE)*, 4 (2018)18-33.
- [254] R. Gobato, A. Heidari, A. Mitra, The Creation of C<sub>13</sub>H<sub>20</sub>BeLi<sub>2</sub>SeSi. The Proposal of a Bio–Inorganic Molecule, Using *Ab Initio* Methods for the Genesis of a Nano Membrane, *Archives of Organic and Inorganic Chemical Sciences*, 3 (2018) 1-11.
- [255] R. Gobato, A. Heidari, A. Mitra, Using the Quantum Chemistry for Genesis of a Nano Biomembrane with a Combination of the Elements Be, Li, Se, Si, C and H, *Journal of Nanomedicine Research*, 7 (2018) 241–252.
- [256] R. Gobato, A. Heidari, Using the Quantum Chemistry for Genesis of a Nano Biomembrane with a Combination of the Elements Be, Li, Se, Si, C and H, *Journal of Nanomedicine Research*, 7 (2018) 241-252.
- [257] A. Heidari, Bastadins and Bastaranes–Enhanced Precatalyst Preparation Stabilization and Initiation (EPPSI) Nano Molecules, *Global Imaging Insights*, 3 (2018) 1-7.
- [258] A. Heidari, Fucitol, Pterodactyladiene, DEAD or DEADCAT (DiEthyl AzoDiCArboxylaTe), Skatole, the NanoPutians, Thebacon, Pikachurin, Tie Fighter, Spermidine and Mirasorvone Nano Molecules Incorporation into the Nano Polymeric Matrix (NPM) by Immersion of the Nano Polymeric Modified Electrode (NPME) as Molecular Enzymes and Drug Targets for Human Cancer Cells, Tissues and Tumors Treatment under Synchrotron and Synchrocyclotron Radiations, *Global Imaging Insights*, 3 (2018) 1-8.
- [259] E. Dadvar, A. Heidari, A Review on Separation Techniques of Graphene Oxide (GO)/Base on Hybrid Polymer Membranes for Eradication of Dyes and Oil Compounds: Recent Progress in Graphene Oxide (GO)/Base on Polymer Membranes-Related Nanotechnologies, *Clinical Medical Reviews Open Access and Case Reports*, 5 (2018) 1-20

- [260] A. Heidari, R. Gobato, First–Time Simulation of Deoxyuridine Monophosphate (dUMP) (Deoxyuridylic Acid or Deoxyuridylate) and Vomitoxin (Deoxynivalenol (DON)) ( $(3\alpha,7\alpha)$ –3,7,15–Trihydroxy–12,13–Epoxytrichothec–9–En–8–One)–Enhanced Precatalyst Preparation Stabilization and Initiation (EPPSI) Nano Molecules Incorporation into the Nano Polymeric Matrix (NPM) by Immersion of the Nano Polymeric Modified Electrode (NPME) as Molecular Enzymes and Drug Targets for Human Cancer Cells, Tissues and Tumors Treatment under Synchrotron and Synchrocyclotron Radiations, *Parana Journal of Science and Education*, 4 (2018) 46-67.
- [261] A. Heidari, Buckminsterfullerene (Fullerene), Bullvalene, Dickite and Josiphos Ligands Nano Molecules Incorporation into the Nano Polymeric Matrix (NPM) by Immersion of the Nano Polymeric Modified Electrode (NPME) as Molecular Enzymes and Drug Targets for Human Hematology and Thromboembolic Diseases Prevention, Diagnosis and Treatment under Synchrotron and Synchrocyclotron Radiations, *Global Imaging Insights*, 3 (2018) 1-7.
- [262] A. Heidari, Fluctuation X-Ray Scattering (FXS) and Wide-Angle X-Ray Scattering (WAXS) Comparative Study on Malignant and Benign Human Cancer Cells and Tissues under Synchrotron Radiation, *Global Imaging Insights*, 3 (2018)1-7.
- [263] A. Heidari, A Novel Approach to Correlation Spectroscopy (COSY), Exclusive Correlation Spectroscopy (ECOSY), Total Correlation Spectroscopy (TOCSY), Incredible Natural-Abundance Double-Quantum Transfer Experiment (INADEQUATE), Heteronuclear Single-Quantum Correlation Spectroscopy (HSQC), Heteronuclear Multiple-Bond Correlation Spectroscopy (HMBC), Nuclear Overhauser Effect Spectroscopy (NOESY) and Rotating Frame Nuclear Overhauser Effect Spectroscopy (ROESY) Comparative Study on Malignant and Benign Human Cancer Cells and Tissues under Synchrotron Radiation, *Global Imaging Insights*, 3 (2018) 1-9.
- A. Heidari, Terphenyl-Based Reversible Receptor with Rhodamine, Rhodamine-Based Molecular Probe, Rhodamine-Based Using the Spirolactam Ring Opening, Rhodamine B with Ferrocene Substituent, Calix[4]Arene-Based Receptor, Thioether + Aniline-Derived Ligand Framework Linked to a Fluorescein Platform, Mercuryfluor-1 (Flourescent Probe), N,N'-Dibenzyl-1,4,10,13-Tetraraoxa-7,16-Diazacyclooctadecane and Terphenyl-Based Reversible Receptor with Pyrene and Quinoline as the Fluorophores-Enhanced Precatalyst Preparation Stabilization and Initiation (EPPSI) Nano Molecules, *Global Imaging Insights*, 3 (2018) 1-9.
- A. Heidari, Small-Angle X-Ray Scattering (SAXS), Ultra-Small Angle X-Ray Scattering (USAXS), Fluctuation X-Ray Scattering (FXS), Wide-Angle X-Ray Scattering (WAXS), Grazing-Incidence Small-Angle X-Ray Scattering (GISAXS), Grazing-Incidence Wide-Angle X-Ray Scattering (GIWAXS), Small-Angle Neutron Scattering (SANS), Grazing-Incidence Small-Angle Neutron Scattering (GISANS), X-Ray Diffraction (XRD), Powder X-Ray Diffraction (PXRD), Wide-Angle X-Ray Diffraction (WAXD), Grazing-Incidence X-Ray Diffraction (GIXD) and Energy-Dispersive X-Ray Diffraction (EDXRD) Comparative Study on Malignant and Benign Human Cancer Cells and Tissues under Synchrotron Radiation, Global Imaging Insights, 3 (2018) 1-10.
- [266] A. Heidari, Nuclear Resonant Inelastic X–Ray Scattering Spectroscopy (NRIXSS) and Nuclear Resonance Vibrational Spectroscopy (NRVS) Comparative Study on Malignant and Benign Human Cancer Cells and Tissues under Synchrotron Radiation, *Global Imaging Insights*, 3 (2018) 1-7.
- [267] A. Heidari, Small-Angle X-Ray Scattering (SAXS) and Ultra-Small Angle X-Ray Scattering (USAXS) Comparative Study on Malignant and Benign Human Cancer Cells and Tissues under Synchrotron Radiation, *Global Imaging Insights*, 3 (2018) 1-7.
- [268] A. Heidari, Curious Chloride (CmCl<sub>3</sub>) and Titanic Chloride (TiCl<sub>4</sub>)-Enhanced Precatalyst Preparation Stabilization and Initiation (EPPSI) Nano Molecules for Cancer Treatment and Cellular Therapeutics, *Journal of Cancer Research and Therapeutics Interventions*, 1 (2018)1-10.
- [269] R. Gobato, M. R. R. Gobato, A. Heidari, A. Mitra, Spectroscopy and Dipole Moment of the Molecule C<sub>13</sub>H<sub>20</sub>BeLi<sub>2</sub>SeSi via Quantum Chemistry Using *Ab Initio*, Hartree–Fock Method in the Base Set CC–pVTZ and 6–311G\*\*(3df, 3pd), *Archive of Organic Inorganic Chemical Sciences*, 3 (2018) 402-409.

- [270] A. Heidari, C60 and C70–Encapsulating Carbon Nanotubes Incorporation into the Nano Polymeric Matrix (NPM) by Immersion of the Nano Polymeric Modified Electrode (NPME) as Molecular Enzymes and Drug Targets for Human Cancer Cells, Tissues and Tumors Treatment under Synchrotron and Synchrocyclotron Radiations, *Integrative Molecular Medicine*, 5 (2018)1-8.
- [271] A. Heidari, Two-Dimensional (2D) <sup>1</sup>H or Proton NMR, <sup>13</sup>C NMR, <sup>15</sup>N NMR and <sup>31</sup>P NMR Spectroscopy Comparative Study on Malignant and Benign Human Cancer Cells and Tissues under Synchrotron Radiation with the Passage of Time, *Global Imaging Insights*, 3 (2018) 1-8.
- [272] A. Heidari, FT–Raman Spectroscopy, Coherent Anti–Stokes Raman Spectroscopy (CARS) and Raman Optical Activity Spectroscopy (ROAS) Comparative Study on Malignant and Benign Human Cancer Cells and Tissues with the Passage of Time under Synchrotron Radiation, *Global Imaging Insights*, 3 (2018)1-8.
- [273] A. Heidari, A Modern and Comprehensive Investigation of Inelastic Electron Tunneling Spectroscopy (IETS) and Scanning Tunneling Spectroscopy on Malignant and Benign Human Cancer Cells, Tissues and Tumors through Optimizing Synchrotron Microbeam Radiotherapy for Human Cancer Treatments and Diagnostics: An Experimental Biospectroscopic Comparative Study, *Global Imaging Insights*, 3 (2018) 1-8.
- [274] A. Heidari, A Hypertension Approach to Thermal Infrared Spectroscopy and Photothermal Infrared Spectroscopy Comparative Study on Malignant and Benign Human Cancer Cells and Tissues under Synchrotron Radiation with the Passage of Time, *Global Imaging Insights*, 3 (2018) 1-8.
- [275] A. Heidari, Incredible Natural-Abundance Double-Quantum Transfer Experiment (INADEQUATE), Nuclear Overhauser Effect Spectroscopy (NOESY) and Rotating Frame Nuclear Overhauser Effect Spectroscopy (ROESY) Comparative Study on Malignant and Benign Human Cancer Cells and Tissues under Synchrotron Radiation, *Global Imaging Insights*, 3 (2018) 1-8.
- A. Heidari, 2-Amino-9-((1S, 3R, 4R)-4-Hydroxy-3-(Hydroxymethyl)-2-Methylenecyclopentyl)-1H-Purin-6(9H)-One, 2-Amino-9-((1R, 3R, 4R)-4-Hydroxy-3-(Hydroxymethyl)-2-Methylenecyclopentyl)-1H-Purin-6(9H)-One, 2-Amino-9-((1R, 3R, 4S)-4-Hydroxy-3-(Hydroxymethyl)-2-Methylenecyclopentyl)-1H-Purin-6(9H)-One and 2-Amino-9-((1S, 3R, 4S)-4-Hydroxy-3-(Hydroxymethyl)-2-Methylenecyclopentyl)-1H-Purin-6(9H)-One-Enhanced Precatalyst Preparation Stabilization and Initiation Nano Molecules, *Global Imaging Insights*, 3 (2018)1-9.
- [277] R. Gobato, M. R. R. Gobato, A. Heidari, A. Mitra, Spectroscopy and Dipole Moment of the Molecule C<sub>13</sub>H<sub>20</sub>BeLi<sub>2</sub>SeSi via Quantum Chemistry Using *Ab Initio*, Hartree–Fock Method in the Base Set CC–pVTZ and 6–311G\*\*(3df, 3pd), *American Journal of Quantum Chemistry and Molecular Spectroscopy*, 2 (2018) 9-17.
- [278] A. Heidari, Production of Electrochemiluminescence (ECL) Biosensor Using Os-Pd/HfC Nanocomposites for Detecting and Tracking of Human Gastroenterological Cancer Cells, Tissues and Tumors, *International Journal of Medical Nano Research*, 5 (2018) 22-34.
- [279] A. Heidari, Enhancing the Raman Scattering for Diagnosis and Treatment of Human Cancer Cells, Tissues and Tumors Using Cadmium Oxide (CdO) Nanoparticles, *Journal of Toxicology and Risk Assessment*, 4 (2018) 12-25.
- [280] A. Heidari, Human Malignant and Benign Human Cancer Cells and Tissues Biospectroscopic Analysis under Synchrotron Radiation Using Anti–Cancer Nano Drugs Delivery, *Integrative Molecular Medicine*, 5 (2018) 1-13.
- [281] A. Heidari, Analogous Nano Compounds of the Form M (C<sub>8</sub>H<sub>8</sub>)<sub>2</sub> Exist for M = (Nd, Tb, Pu, Pa, Np, Th, and Yb) Enhanced Precatalyst Preparation Stabilization and Initiation (EPPSI) Nano Molecules, *Integrative Molecular Medicine*, 5 (2018) 1-8.
- [282] A. Heidari, Hadron Spectroscopy, Baryon Spectroscopy and Meson Spectroscopy Comparative Study on Malignant and Benign Human Cancer Cells and Tissues under Synchrotron Radiation, *Integrative Molecular Medicine*, 5 (2018) 1-8.
- [283] R. Gobato, M. R. R. Gobato, A. Heidari, Raman Spectroscopy Study of the Nano Molecule C<sub>13</sub>H<sub>20</sub>BeLi<sub>2</sub>SeSi Using ab initio and Hartree–Fock Methods in the Basis Set CC–pVTZ and 6–311G\*\* (3df, 3pd), *International Journal of Advanced Engineering and Science*, 7 (2019) 14-35.

- [284] A. Heidari, R. Gobato, Evaluating the Effect of Anti–Cancer Nano Drugs Dosage and Reduced Leukemia and Polycythemia Vera Levels on Trend of the Human Blood and Bone Marrow Cancers under Synchrotron Radiation, *Trends in Research*, 2 (2019)1-8.
- [285] A. Heidari, R. Gobato, Assessing the Variety of Synchrotron, Synchrocyclotron and LASER Radiations and Their Roles and Applications in Human Cancer Cells, Tissues and Tumors Diagnosis and Treatment, *Trends in Research*, 2 (2019) 1-8.
- [286] A. Heidari, R. Gobato, Pros and Cons Controversy on Malignant Human Cancer Cells, Tissues and Tumors Transformation Process to Benign Human Cancer Cells, Tissues and Tumors, *Trends in Research*, 2 (2019) 1-8.
- [287] A. Heidari, R. Gobato, Three-Dimensional (3D) Simulations of Human Cancer Cells, Tissues and Tumors for Using in Human Cancer Cells, Tissues and Tumors Diagnosis and Treatment as a Powerful Tool in Human Cancer Cells, Tissues and Tumors Research and Anti-Cancer Nano Drugs Sensitivity and Delivery Area Discovery and Evaluation, *Trends in Research*, 2 (2019) 1-8.
- [288] A. Heidari, R. Gobato, Investigation of Energy Production by Synchrotron, Synchrocyclotron and LASER Radiations in Human Cancer Cells, Tissues and Tumors and Evaluation of Their Effective on Human Cancer Cells, Tissues and Tumors Treatment Trend, *Trends in Research*, 2 (2019) 1-8.
- [289] A. Heidari, R. Gobato, High–Resolution Mapping of DNA/RNA Hypermethylation and Hypomethylation Process in Human Cancer Cells, Tissues and Tumors under Synchrotron Radiation, *Trends in Research*, 2 (2019) 1-9.
- [290] A. Heidari, A Novel and Comprehensive Study on Manufacturing and Fabrication Nanoparticles Methods and Techniques for Processing Cadmium Oxide (CdO) Nanoparticles Colloidal Solution, *Global Imaging Insights*, 4 (2019) 1-8.
- [291] A. Heidari, A Combined Experimental and Computational Study on the Catalytic Effect of Aluminum Nitride Nanocrystal (AlN) on the Polymerization of Benzene, Naphthalene, Anthracene, Phenanthrene, Chrysene and Tetracene, *Global Imaging Insights*, 4 (2019) 1-8.
- [292] A. Heidari, Novel Experimental and Three–Dimensional (3D) Multiphysics Computational Framework of Michaelis–Menten Kinetics for Catalyst Processes Innovation, Characterization and Carrier Applications, *Global Imaging Insights*, 4 (2019) 1-8.
- [293] A. Heidari, The Hydrolysis Constants of Copper (I) (Cu<sup>+</sup>) and Copper (II) (Cu<sup>2+</sup>) in Aqueous Solution as a Function of pH Using a Combination of pH Measurement and Biospectroscopic Methods and Techniques, *Global Imaging Insights*, 4 (2019) 1-8.
- [294] A. Heidari, Vibrational Biospectroscopic Study of Ginormous Virus–Sized Macromolecule and Polypeptide Macromolecule as Mega Macromolecules Using Attenuated Total Reflectance–Fourier Transform Infrared (ATR–FTIR) Spectroscopy and Mathematica 11.3, *Global Imaging Insights*, 4 (2019) 1-8.
- [295] A. Heidari, Three–Dimensional (3D) Imaging Spectroscopy of Carcinoma, Sarcoma, Leukemia, Lymphoma, Multiple Myeloma, Melanoma, Brain and Spinal Cord Tumors, Germ Cell Tumors, Neuroendocrine Tumors and Carcinoid Tumors under Synchrotron Radiation, *Global Imaging Insights*, 4 (2019) 1-9.